

(12) United States Design Patent (10) Patent No.:

Binder et al.

US D671,247 S

(45) **Date of Patent:**

** Nov. 20, 2012

(54) HEADLIGHT FOR A VEHICLE

(75) Inventors: Thomas Binder, Stuttgart (DE); Klaus

Frenzel, Winnenden (DE); Hans-Dieter Futschik, Gechingen (DE); Stefan

Handt, Stuttgart (DE)

(73) Assignee: **Daimler AG**, Stuttgart (DE)

Term: 14 Years

(21) Appl. No.: 29/347,923

(22) Filed: Aug. 4, 2010

(30)Foreign Application Priority Data

Aţ	or. 14, 2010 (DE)	402010002139
(51)	LOC (9) Cl	26-06
(52)	U.S. Cl	D26/28
(58)	Field of Classification Search	D26/28–36;

362/459-468, 475-478, 485-487 See application file for complete search history.

(56)References Cited

U.S. PATENT DOCUMENTS

D528,681 S	*	9/2006	Nakahara	D26/28
D528,685 S	*	9/2006	Yoshida	D26/28
D544,114 S	*	6/2007	Ohta	D26/28
D544,614 S		6/2007	Markefka	D26/28
D549,857 S	*	8/2007	Lin	D26/28
D561,358 S	*	2/2008	Tachibana	D26/28
D587,637 S		3/2009	Pfeiffer	

D588,499 S	3/2009	Pfeiffer
D599,044 S	8/2009	Pfeiffer
D599.922 S	9/2009	Pfeiffer

^{*} cited by examiner

Primary Examiner — Marcus Jackson

(74) Attorney, Agent, or Firm — Crowell & Moring LLP

CLAIM

The ornamental design for a headlight for a vehicle, as shown and described.

DESCRIPTION

This application contains subject matter related to the following co-pending U.S. design patent applications:

Application Ser. No. 29/347,486, filed Feb. 4, 2010; and Application Ser. No. 29/347,488, filed Feb. 4, 2010.

FIG. 1 is a right perspective view of a first embodiment of a headlight for a vehicle according to our design;

FIG. 2 is a front view thereof;

FIG. 3 is a right side view thereof; and

FIG. 4 is a top view thereof.

FIG. 5 a left perspective view of a second embodiment of the headlight for a vehicle according to our design, with the headlight for a vehicle for the opposite side of the vehicle being depicted in the first embodiment;

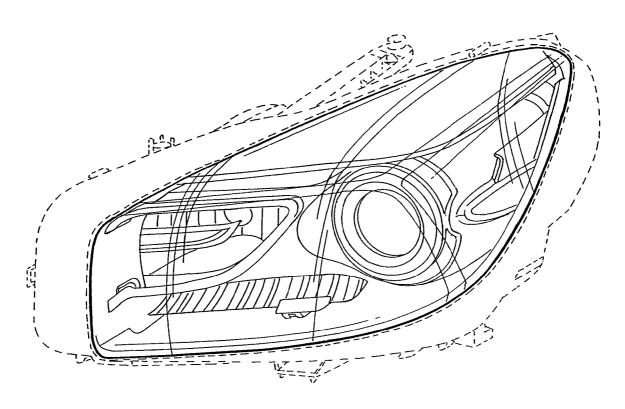
FIG. 6 is a front view thereof;

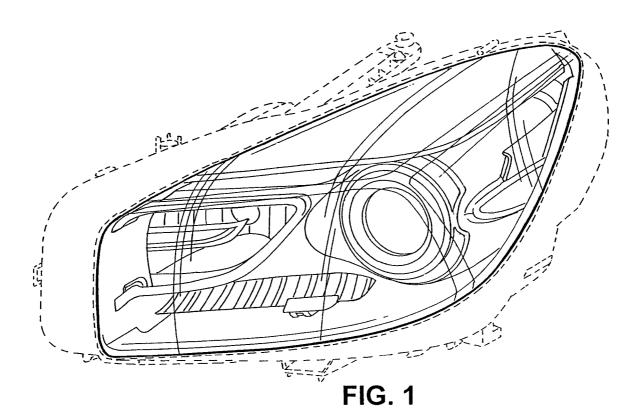
FIG. 7 is a left side view thereof; and,

FIG. 8 is a top view thereof.

The broken lines are for illustrative purposes only and form no part of the claimed design.

1 Claim, 4 Drawing Sheets





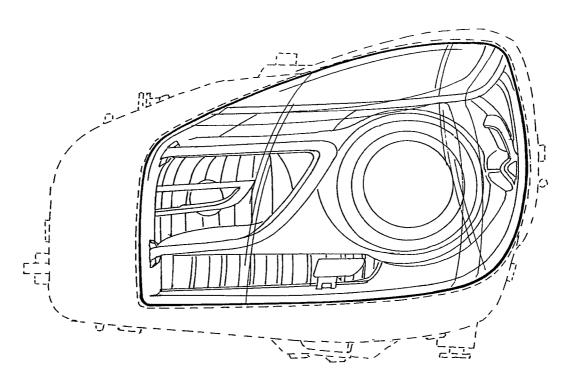
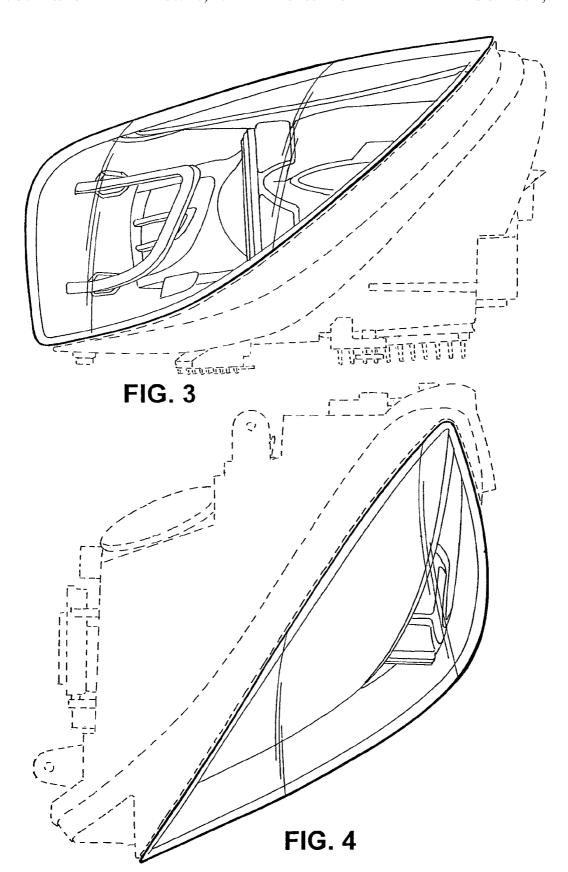
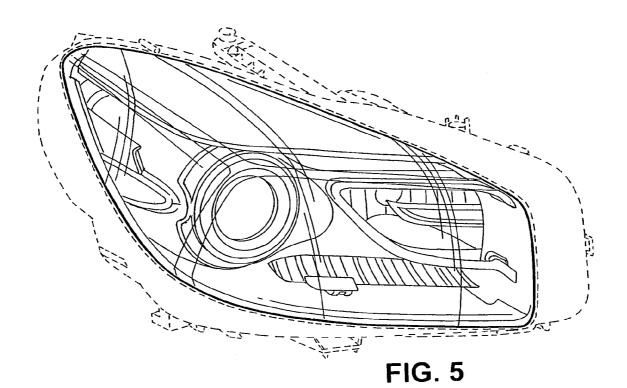


FIG. 2





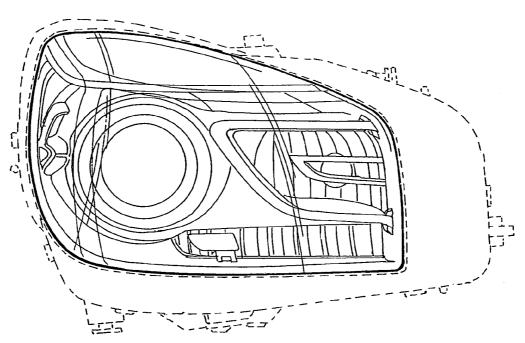


FIG. 6

