SAFETY COMPLIANCE TESTING FOR FMVSS NO. 221 SCHOOL BUS BODY JOINT STRENGTH

> THOMAS BUILT BUSES INC. 2007 THOMAS SAF-T-LINER C2 NHTSA NO.: C70900

PREPARED BY: MGA RESEARCH CORPORATION 5000 WARREN ROAD BURLINGTON, WI 53105



FINAL REPORT DATE: JULY 2, 2007

**FINAL REPORT** 

PREPARED FOR: U.S. DEPARTMENT OF TRANSPORTATION NATIONAL HIGHWAY TRAFFIC SAFETY ADMINISTRATION ENFORCEMENT OFFICE OF VEHICLE SAFETY COMPLIANCE MAIL CODE: NVS-220 1200 NEW JERSEY AVENUE, S.E. WASHINGTON, D.C. 20590 This publication is distributed by the U.S. Department of Transportation, National Highway Traffic Safety Administration, in the interest of information exchange. The opinions, findings and conclusions expressed in this publication are those of the author(s) and not necessarily those of the Department of Transportation or the National Highway Traffic Safety Administration. The United States Government assumes no liability for its contents or use thereof. If trade or manufacturers' names or products are mentioned it is only because they are considered essential to the object of the publication and should not be construed as an endorsement. The United States Government does not endorse products or manufacturers.

Date: July 2, 2007

Prepared by:

James Hansen, Project Engineer

Reviewed by: Michael Janovicz, Program Manager

Date: July 2, 2007

FINAL REPORT ACCEPTED BY:

Acceptance

### Technical Report Documentation Page

<i>1. Report No.</i> 221-MGA-2007-001	2. Government Accession No.	3. Recipient's Catalog No.	
<i>4. Title and Subtitle</i> Final Report of FMVSS 222 Compliance Testing of 2007 Thomas SAF-T-LINER C2 School Bus NHTSA No.:C70900		<ul> <li>5. Report Date July 2, 2007</li> <li>6. Performing Organization Code</li> </ul>	
7. Author(s) James Hansen,	Project Engineer	MGA 8. Performing Organization Report	No
	z, Program Manager	221-MGA-2007-001	
9. Performing Organization Na MGA Research Corporation	ame and Address	10. Work Unit No.	
5000 Warren Road Burlington, WI 53105		11. Contract or Grant No. DTNH22-02-D-01057	
12. Sponsoring Agency Name U.S. Department of Transpor National Highway Traffic Safe Enforcement	tation	13. Type of Report and Period Cove Final Report 05/09/07 – 07/02/07	ered
Office of Vehicle Safety Com Mail Code: NVS-220 1200 New Jersey Avenue, S. Washington, D.C. 20590		14. Sponsoring Agency Code NVS-220	
15. Supplementary Notes			
NHTSA No. C70900, in accor	dance with the specifications	mas SAF-T-LINER C2 School Bus, of the Office of Vehicle Safety Complia npliance with FMVSS 221 requiremen	
Test Failures: None			
17. Key Words		18. Distribution Statement	
Compliance Testing Safety Engineering FMVSS 221		Copies of this report are available from: NHTSA, Technical Information Services (TIS) Mail Code: NPO-411 1200 New Jersey Avenue, S.E. Washington, D.C. 20590 Telephone No.: (202)493-2833 E-mail: tis@dot.gov	
	20. Security Classif. (of this page) Unclassified	21. No. of Pages 22. Price 64	
Eorm DOT E1700 7 (8-		V <del>1</del>	

Form DOT F1700.7 (8-72)

### TABLE OF CONTENTS

Section		Page No
1	Purpose of Compliance Test	1
2	Test Procedure	2
3	Test Data Summary	3
4	Compliance Test Data	4
	Data Sheet 1 – Administrative Data	5
	Data Sheet 2 – Summary of Data	6
	Data Sheet 3 – Joint Strength When ASTM Material Properties Are Known	7
5	Instrumentation and Equipment List	13
6	Photographs	14
7	Test Plots	46
8	Joint Configurations	53

### SECTION 1 PURPOSE OF COMPLIANCE TEST

Tests were conducted on a MY2007 Thomas SAF-T-LINER C2 School Bus, NHTSA No. C70900, in accordance with the specifications of the Office of Vehicle Safety Compliance (OVSC) Test Procedures TP-221-02 to determine compliance with the requirements of Federal Motor Vehicle Safety Standards (FMVSS) 221, "School Bus Body Joint Strength".

This program is sponsored by the National Highway Traffic Safety Administration (NHTSA), under Contract No. DTNH22-02-D-01057.

### SECTION 2 TEST PROCEDURE

The MY2007 Thomas SAF-T-LINER C2 School Bus, NHTSA No. C70900 was subjected to FMVSS 221 testing.

The joint samples were selected in conjunction with the Contract Officer's Technical Representative (COTR). Six 12 x 48 inch samples were selected. They were removed from the bus using a metal shear and/or SawzAll type of cutter.

After each sample area had been removed from the bus, the sample was cut to the specific selected dimensions. Each specimen was carefully shaped to the final size using supports as specified in FMVSS 221. Additionally, temperature monitoring stickers were placed at the specified locations of each sample to ensure the sample temperature did not exceed 140°F during the shaping operation.

The samples were tested using the MGA 50,000 pound tensile tester. The force applied was measured directly at the upper clamp. The upper clamp was attached to the load cell and the lower clamp was attached to the load frame.

The gripping devices were fabricated from  $3^{\circ} \times 3^{\circ}$  angle iron. Slots were milled on the face that mounted to the machine, in order to allow for fore and aft movement of the clamps. This allowed the specimens to be fixtured so that the axis of the test specimen coincided with the centerline axis of the tensile tester heads.

The test specimen was inserted in between the grips, and the grips were then bolted together using 7 size ½" bolts. The bolts were inserted through one grip, through the test specimen, and then through the other grip. This prevented any slipping of the test sample in the grips, while fully distributing the clamping force across the entire end width of the test sample. Post test examination of the specimens indicated that no loads were applied to the clamp mounting holes.

The rate of load application was 1/4 inch per minute. The force and displacement were recorded and displacement vs. time was plotted to monitor the displacement rate.

2

### SECTION 3 TEST DATA SUMMARY

A total of six samples were tested for this vehicle. The samples were selected from the right side mid exterior, left side front interior, left side rear exterior, left side mid interior, roof mid exterior and the roof rear interior.

	Maximum Load (N)	60% of Material Strength (N)	PASS/FAIL
Right Side Mid Exterior	66803.3	33622.3	PASS
Left Side Front Interior	36826.1	21853.5	PASS
Left Side Rear Exterior	63416.8	33695.6	PASS
Left Side Mid Interior	45409.7	21853.5	PASS
Roof Mid Exterior	68527.8	33622.3	PASS
Roof Rear Interior	60562.3	24308.6	PASS

The maximum forces measured, and the displacement rate used, are provided in Section 7. The photographs taken from the samples are provided in Section 6 and Section 8.

### SECTION 4 COMPLIANCE TEST DATA

The following data sheets document the results of FMVSS 221 testing on the MY2007 Thomas SAF-T-LINER C2 School Bus, NHTSA No. C70900.

#### DATA SHEET 1 ADMINISTRATIVE DATA SHEET

Test Vehicle:2007 THOMAS SAF-T-LINER C2 SCHOOL BUSNHTSA No.:C70900Test Lab:MGA RESEARCH CORPORATIONTest Date:05/09/07

INCOMPLETE VEHICLE (IF APPLICABLE)

Manufacturer:	Freightliner
Model:	89382-0662768-281TS
VIN:	4UZABPDG27CY03914
Build Date:	07/2006
Certification Date:	07/2006

COMPLETED VEHICLE (SCHOOL BUS)			
Manufacturer:	Thomas Built Buses Inc.		
Make/Model:	Thomas SAF-T-LINER C2		
VIN:	4UZABPDG27CY03914		
NHTSA No.: C70900			
Color:	Yellow		
GVWR:	11,569 kg / 25,500 lbs		
Build Date:	07/2006		
Certification Date:	07/2006		

DATES		
Vehicle Receipt:	11/15/2006	
Start of Compliance Test:	05/09/07	
Completion of Compliance Test:	05/09/07	

#### COMPLIANCE TEST:

All tests were performed in accordance with the references outlined in TP-221-02.

Recorded By:_	Jo free
Approved By:	Hichal Janois

#### **DATA SHEET 2**

#### SUMMARY OF DATA

### Test Vehicle:2007 THOMAS SAF-T-LINER C2 SCHOOL BUSNHTSA No.:C70900Test Lab:MGA RESEARCH CORPORATIONTest Date:05/09/07

Joint Specimen I.D.	Joint Location	Joint Load Reqmt (60%) (N)	Max. Load at Joint Separation (N)	Calculated Material Strength (N)	PASS/ FAIL
TLSRME181BBH	Right Side Mid Exterior	33622.3	66803.6	56037.2	PASS
TLSLFI281BBH	Left Side Front Interior	21853.5	36826.1	36422.4	PASS
TLSLRE381BBH	Left Side Rear Exterior	33695.6	63416.8	56159.4	PASS
TLSLMI481BBH	Left Side Mid Interior	21853.5	45409.7	36422.4	PASS
TLRCME581BBH	Roof Mid Exterior	33622.3	68527.8	56037.2	PASS
TLRCRI680BBH	Roof Rear Interior	24308.6	60562.3	40514.4	PASS

Comments: NONE

Hichal Janoing Recorded By:\_ Approved By:

#### **DATA SHEET 3**

#### JOINT STRENGTH WHEN ASTM MATERIAL PROPERTIES ARE KNOWN

#### Test Vehicle: 2007 THOMAS SAF-T-LINER C2 SCHOOL BUS NHTSA No.: C70900 Test Lab: MGA RESEARCH CORPORATION Test Date: 05/09/07

Specimen Description:	Right Side Mid Exterior		
Joint Number:	TLSRME181BBH	Test Number:	1

	Weaker Member	Stronger Member
Material	Galvanized, CS, ASTM A653	N/A
Tensile Strength (MPa)	310.3	N/A
Gage/Thickness (mm)	20 / 0.912	N/A
Fastener Holes (No./Diameter – mm.)	1 / 5.13	N/A
Net Area (Sq. mm.)	180.6	N/A
Material Strength (N)	56037.2	N/A
60% of Material Strength (N)	33622.3	N/A
Maximum Load From Tensile Test of Joint (N)	66803.6	N/A
PASS/FAIL	PASS	N/A

Comments: NONE

Recorded By:\_

Hichael Janoing

Approved By:

#### JOINT STRENGTH WHEN ASTM MATERIAL PROPERTIES ARE KNOWN

Test Vehicle:	2007 THOMAS SAF-T-LINER C2 SCHOOL BUS	NHTSA No.:	C70900
Test Lab:	MGA RESEARCH CORPORATION	Test Date:	05/09/07

Specimen Description:	Left Side Front Interior		
Joint Number:	TLSLFI281BBH	Test Number:	2

	Weaker Member	Stronger Member
	Embossed	
Material	Galvalume, ASTM,	N/A
	A792	
Tensile Strength (MPa)	310.3	N/A
Gage/Thickness (mm)	24 / 0.589	N/A
Fastener Holes (No./Diameter – mm.)	1 / 3.99	N/A
Net Area (Sq. mm.)	117.4	N/A
Material Strength (N)	36422.4	N/A
60% of Material Strength (N)	21853.5	N/A
Maximum Load From Tensile Test of Joint (N)	36826.1	N/A
PASS/FAIL	PASS	N/A

Comments: NONE

Michael Janois Recorded By:\_\_\_

Approved By:\_\_\_

#### JOINT STRENGTH WHEN ASTM MATERIAL PROPERTIES ARE KNOWN

Test Vehicle:	2007 THOMAS SAF-T-LINER C2 SCHOOL BUS	NHTSA No.:	C70900
Test Lab:	MGA RESEARCH CORPORATION	Test Date:	05/09/07

Specimen Description:	Left Side Rear Exterior		
Joint Number:	TLSLRE381BBH	Test Number:	3

	Weaker Member	Stronger Member
Material	Galvanized, CS, ASTM, A653	N/A
Tensile Strength (MPa)	310.3	N/A
Gage/Thickness (mm)	20 / 0.912	N/A
Fastener Holes (No./Diameter – mm.)	1 / 4.70	N/A
Net Area (Sq. mm.)	181.0	N/A
Material Strength (N)	56159.4	N/A
60% of Material Strength (N)	33695.6	N/A
Maximum Load From Tensile Test of Joint (N)	63416.8	N/A
PASS/FAIL	PASS	N/A

Comments: NONE

Recorded By: Approved By: Hichael Lawor

#### JOINT STRENGTH WHEN ASTM MATERIAL PROPERTIES ARE KNOWN

Test Vehicle:	2007 THOMAS SAF-T-LINER C2 SCHOOL BUS	NHTSA No.:	C70900
Test Lab:	MGA RESEARCH CORPORATION	Test Date:	05/09/07

Specimen Description:	Left Side Mid Interior		
Joint Number:	TLSLMI481BBH	Test Number:	4

	Weaker Member	Stronger Member
	Embossed	
Material	Galvalume, ASTM,	N/A
	A792	
Tensile Strength (MPa)	310.3	N/A
Gage/Thickness (mm)	24 / 0.589	N/A
Fastener Holes (No./Diameter – mm.)	1 / 3.99	N/A
Net Area (Sq. mm.)	117.4	N/A
Material Strength (N)	36422.4	N/A
60% of Material Strength (N)	21853.5	N/A
Maximum Load From Tensile Test of Joint (N)	45409.7	N/A
PASS/FAIL	PASS	N/A

Comments: NONE

In fr Recorded By:\_

ichal Approved By:\_\_\_\_\_ anoca

#### JOINT STRENGTH WHEN ASTM MATERIAL PROPERTIES ARE KNOWN

Test Vehicle:	2007 THOMAS SAF-T-LINER C2 SCHOOL BUS	NHTSA No.:	C70900
Test Lab:	MGA RESEARCH CORPORATION	Test Date:	05/09/07

Specimen Description:	Roof Mid Exterior		
Joint Number:	TLRCME581BBH	Test Number:	5

	Weaker Member	Stronger Member
Material	Galvanized, CS, ASTM, A653	N/A
Tensile Strength (MPa)	310.3	N/A
Gage/Thickness (mm)	20 / 0.912	N/A
Fastener Holes (No./Diameter – mm.)	1 / 5.13	N/A
Net Area (Sq. mm.)	180.6	N/A
Material Strength (N)	56037.2	N/A
60% of Material Strength (N)	33622.3	N/A
Maximum Load From Tensile Test of Joint (N)	68527.8	N/A
PASS/FAIL	PASS	N/A

Comments: NONE

Recorded By: Approved By: Michael Lawor

#### JOINT STRENGTH WHEN ASTM MATERIAL PROPERTIES ARE KNOWN

Test Vehicle:	2007 THOMAS SAF-T-LINER C2 SCHOOL BUS	NHTSA No.:	C70900
Test Lab:	MGA RESEARCH CORPORATION	Test Date:	05/09/07

Specimen Description:	Roof Rear Interior		
Joint Number:	TLRCRI680BBH	Test Number:	6

	Weaker Member	Stronger Member
Material	Galvanized, SS, ASTM, A653	N/A
Tensile Strength (MPa)	310.3	N/A
Gage/Thickness (mm)	22 / 0.0253	N/A
Fastener Holes (No./Diameter – mm.)	0/0	N/A
Net Area (Sq. mm.)	130.6	N/A
Material Strength (N)	40514.4	N/A
60% of Material Strength (N)	24308.6	N/A
Maximum Load From Tensile Test of Joint (N)	60562.3	N/A
PASS/FAIL	PASS	N/A

Comments: NONE

Recorded By: \_\_\_\_\_\_

#### **SECTION 5**

#### INSTRUMENTATION AND EQUIPMENT LIST

Equipment	Description	Model/Serial No.	Cal. Date	Next Cal. Date
Load Cell	Interface	1220AF / 152051A	02/22/07	08/22/07
Linear Potentiometer	Patriot	P40A / 21783	05/08/07	11/08/07
Steel Tape	Stanley	Powerlock / 281	02/27/07	08/27/07
Digital Calipers	Mitutoyo	CD-6" cs/ 0441288	09/11/06	09/11/07
Temp. Stickers	McMaster Carr	60° C / 5952K21	One Time Use	

#### **SECTION 6**

### PHOTOGRAPHS

#### TABLE OF PHOTOGRAPHS

<u>No.</u>		Page No.
1	Front View of School Bus	15
2	Rear View of School Bus	16
3	Left Side View of School Bus	17
4	Right Side View of School Bus	18
5	Close up View of Certification and Tire Information Label	19
6	Vehicle Interior View Front to Rear	20
7	Vehicle Interior View Rear to Front	21
8	Location of Joint #1	22
9	Location of Joint #2	23
10	Location of Joint #3	24
11	Location of Joint #4	25
12	Location of Joint #5	26
13	Location of Joint #6	27
14	Pre-Test of Joint #1	28
15	Post-Test of Joint #1	29
16	Post-Test of Joint #1 view 2	30
17	Pre-Test of Joint #2	31
18	Post-Test of Joint #2	32
19	Post-Test of Joint #2 view 2	33
20	Pre-Test of Joint #3	34
21	Post-Test of Joint #3	35
22	Post-Test of Joint #3 view 2	36
23	Pre-Test of Joint #4	37
24	Post-Test of Joint #4	38
25	Post-Test of Joint #4 view 2	39
26	Pre-Test of Joint #5	40
27	Post-Test of Joint #5	41
28	Post-Test of Joint #5 view 2	42
29	Pre-Test of Joint #6	43
30	Post-Test of Joint #6	44
31	Post-Test of Joint #6 view 2	45







Rear View of School Bus





Test Vehicle: Test Lab: 2007 THOMAS SAF-T-LINER C2 SCHOOL BUSNHTSA No.:C70900MGA RESEARCH CORPORATIONTest Date:05/09/07

















Test Vehicle:	2007 THOMAS SAF-T-LINER C2 SCHOOL BUS	NHTSA No.:	C70900
Test Lab:	MGA RESEARCH CORPORATION	Test Date:	05/09/07







2007 THOMAS SAF-T-LINER C2 JOINT #1 RT- SIDE MID EXT TLSRME181BBH











Pre-Test of Joint #3



金

2007 THOMAS SAF-T-LINER C2 JOINT #3 L- SIDE REAR EXT TLSLRE381BBH

Post-Test of Joint #3 view 2



2007 THOMAS SAF-T-LINER C2 SCHOOL BUS

Test Vehicle:

NHTSA No.:

C70900

Pre-Test of Joint #4




i j

-







i Of

10g

i oi

3,011

2007 THOMAS SAF-T-LINER C2 JOINT #5 ROOF MID EXT TLRCME581BBH





Post-Test of Joint #6

50g

6.895 ()) = 2.69

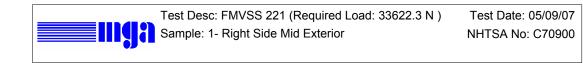
2.075

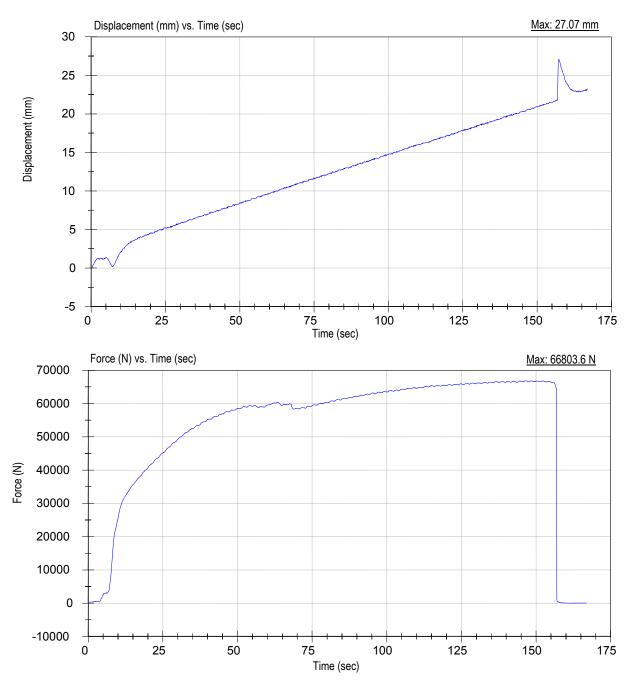
2007 THOMAS SAF-T-LINER C2 JOINT #6 ROOF REAR INT TLRCRI680BBH

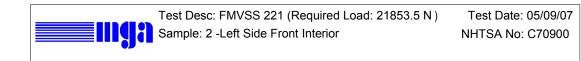
Post-Test of Joint #6 view 2

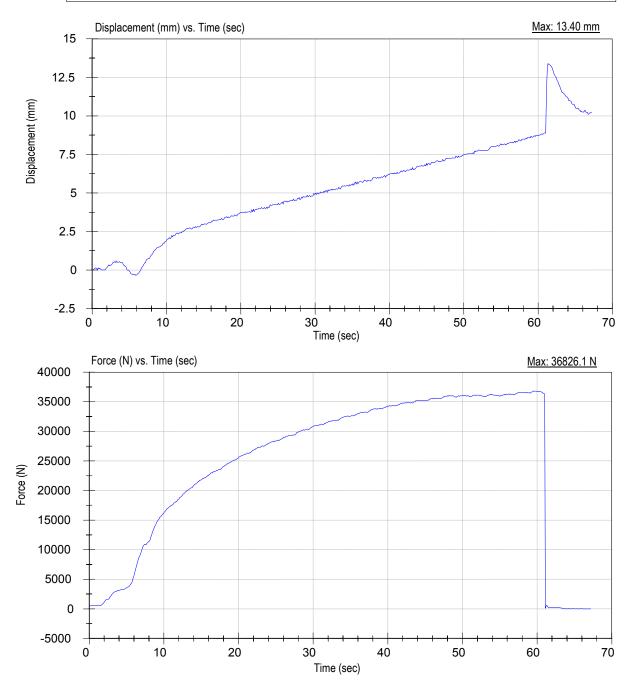
### SECTION 7 TEST PLOTS TABLE OF TEST PLOTS

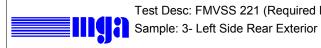
<u>No.</u>		Page No.
1	Joint Strength, #1	47
2	Joint Strength, #2	48
3	Joint Strength, #3	49
4	Joint Strength, #4	50
5	Joint Strength, #5	51
6	Joint Strength, #6	52





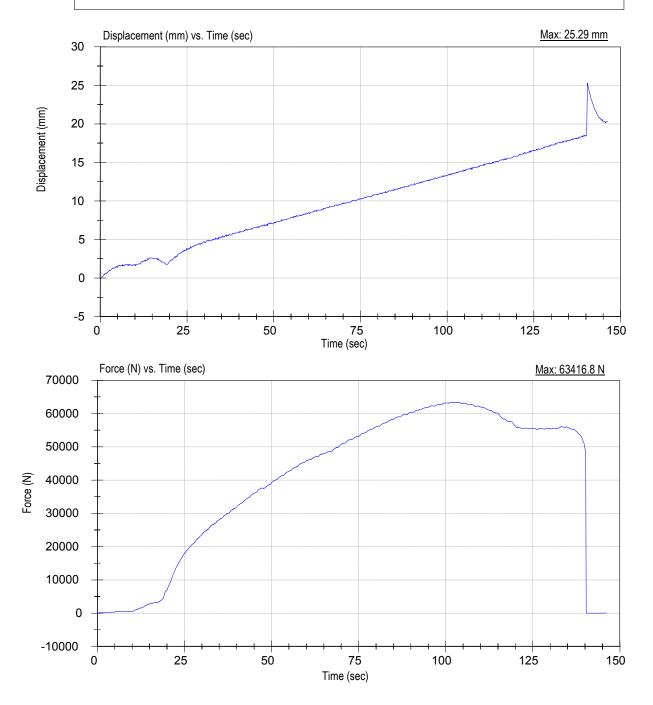




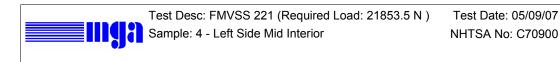


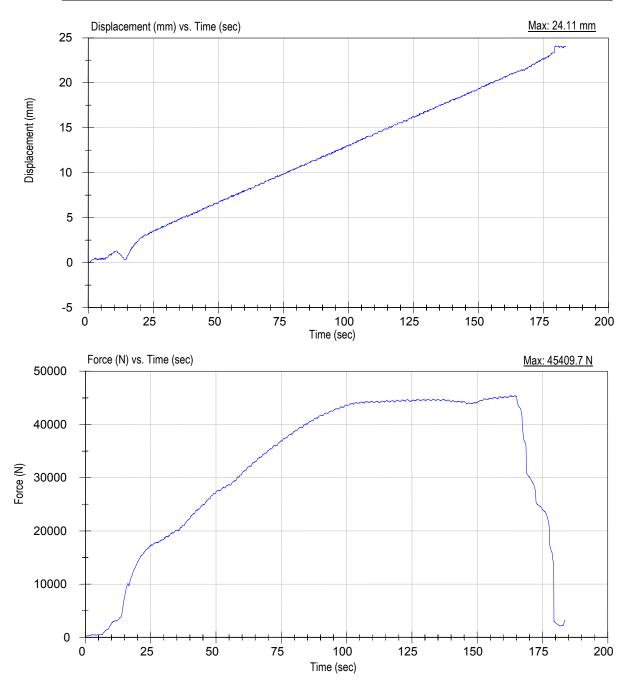
Test Desc: FMVSS 221 (Required Load: 33695.6 N)

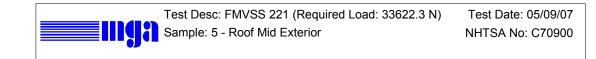
Test Date: 05/09/07 NHTSA No: C70900

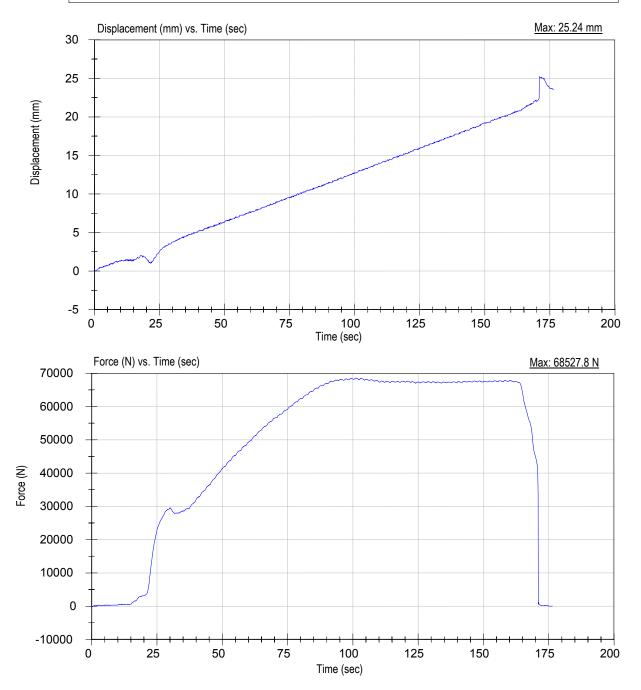


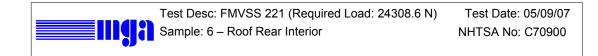
49

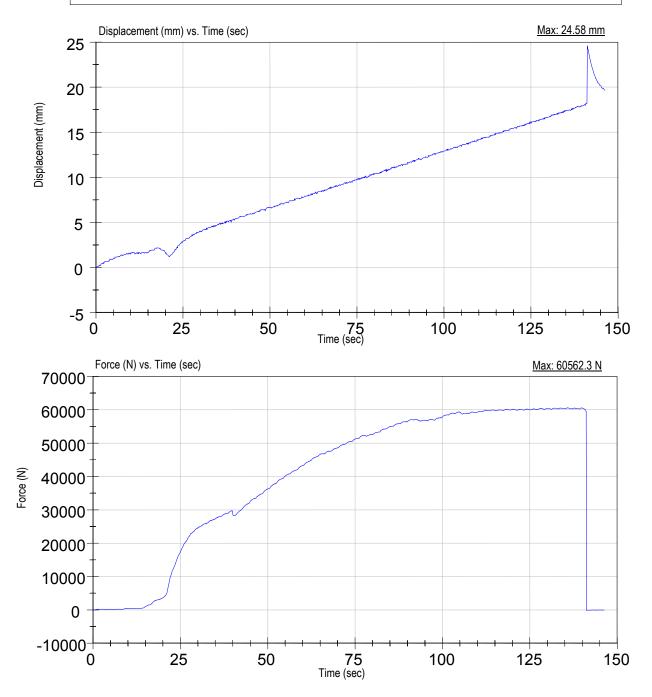






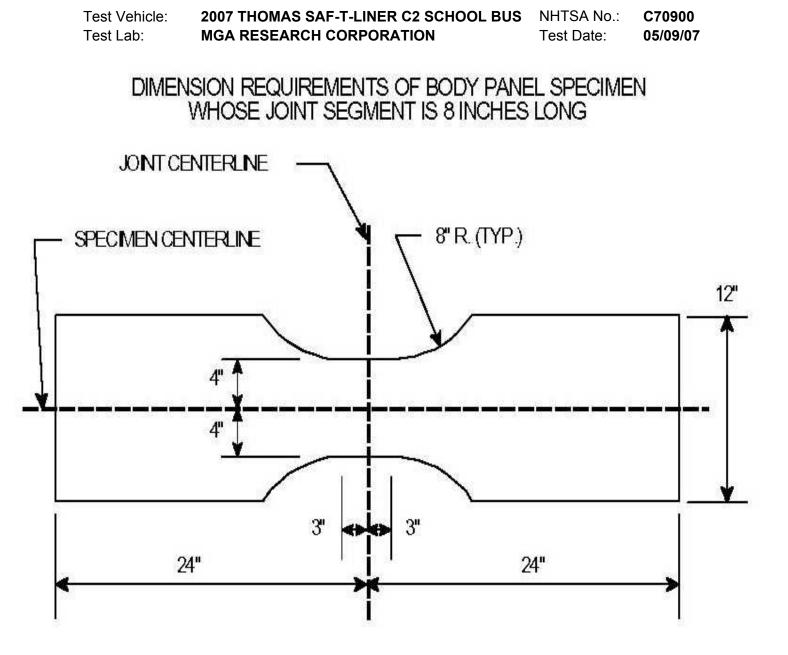






### SECTION 8 JOINT CONFIGURATIONS TABLE OF PHOTOGRAPHS

<u>No.</u>		<u>Page No.</u>
1	Typical Test Sample Configuration	54
2	View of Joint #1	55
3	View of Joint #2	56
4	View of Joint #3	57
5	View of Joint #4	58
6	View of Joint #5	59
7	View of Joint #6	60











Test Vehicle:	2007 THOMAS SAF-T-LINER C2 SCHOOL BUS	NHTSA No.:	C70900
Test Lab:	MGA RESEARCH CORPORATION	Test Date:	05/09/07



