

# **INDIANA UNIVERSITY**

# **TRANSPORTATION RESEARCH CENTER**

School of Public and Environmental Affairs 222 West Second Street Bloomington, Indiana 47403-1501 (812) 855-3908 Fax: (812) 855-3537

# ON-SITE CERTIFIED ADVANCED 208-COMPLIANT VEHICLE INVESTIGATION

CASE NUMBER - IN-03-005 LOCATION - ILLINOIS VEHICLE - 2003 Chevrolet K1500 Tahoe CRASH DATE - January 2003

Submitted:

August 10, 2007



Contract Number: DTNH22-01-C-07002

Prepared for:

U.S. Department of Transportation National Highway Traffic Safety Administration National Center for Statistics and Analysis Washington, D.C. 20590-0003

### **DISCLAIMERS**

This document is disseminated under the sponsorship of the Department of Transportation in the interest of information exchange. The United States Government assumes no responsibility for the contents or use thereof.

The opinions, findings, and conclusions expressed in this publication are those of the authors and not necessarily those of the National Highway Traffic Safety Administration.

The crash investigation process is an inexact science which requires that physical evidence such as skid marks, vehicular damage measurements, and occupant contact points be coupled with the investigator's expert knowledge and experience of vehicle dynamics and occupant kinematics in order to determine the pre-crash, crash, and post-crash movements of involved vehicles and occupants.

Because each crash is a unique sequence of events, generalized conclusions cannot be made concerning the crashworthiness performance of the involved vehicle(s) or their safety systems.

#### **Technical Report Documentation Page**

1.				cal Report Documentation Pa
	Report No. IN-03-005	2. Government Accession No.	3.	Recipient's Catalog No.
4.	<i>Title and Subtitle</i> On-Site Certified Advanced 20 Vehicle - 2003 Chevrolet K1 Location - Illinois		Report Date: August 10, 2007 Performing Organization Code	
7.	Author(s) Special Crash Investigations	Team #2	8.	Performing Organization Report No.
9.	Performing Organization Name and Transportation Research Cen		10.	Work Unit No. (TRAIS)
	Indiana University 222 West Second Street Bloomington, Indiana 47403-	-1501	11.	Contract or Grant No. DTNH22-01-C-07002
12.	Sponsoring Agency Name and Addr U.S. Department of Transpo National Highway Traffic Sa National Center for Statistics Washington, D.C. 20590-000	rtation (NPO-122) fety Administration and Analysis		Type of Report and Period Covered Technical Report Crash Date: January 2003 Sponsoring Agency Code
15.	• • •	investigation involving a 2003 Cl ts and dual front advanced air bags		÷
	and a 2002 Volvo S40 (other vehic <u>A</u> dvance <u>O</u> ccupant <u>P</u> rotection <u>System</u> as an <u>Event</u> <u>D</u> ata <u>R</u> ecorder (EDR)	tigation of an air bag deployment crash i le). This crash is of special interest beca tem (AOPS) features, including advance and neither the case vehicle's driver (23	use th d 208	e case vehicle was equipped with multip compliant air bag sensing, as well as we old, female) nor the front right passeng
	which both vehicles were travelin direction (i.e., the trafficway had to respectively, while the third, center the northern and southern roadway southern roadway. The Volvo we traveling in the left center lane swe to avoid any contact, veered to the vehicle. The case vehicle rotated of crash was initiated. The front of southwesterly direction, and the fir the trafficway, causing the case vehicle as vehicle's driver was seated we located in its middle position. The Both front passengers were restrain The second seat left passenger (61 adjustable bench seat, and the seat lap-and-shoulder, safety belt syste in a child (infant) safety seat on the was restrained by a five-point harm point, lap-and-shoulder, safety bet	ary from their deploying driver and from g was a ten-lane, divided, Interstate hig three roadways). Both the local southern r express roadway had two, reversible, th ays. The case vehicle was traveling so vas also traveling southward in the righ verved into the same lane as the case vehicle into the same lane as the case vehi- left and back to the right an undetermine clockwise and crossed into the right cent the case vehicle impacted the left side of ont of the case vehicle impacted the left side of the case vehicle impacted the left side of ont of the same track located in its forward the front right passenger was seated with med by their available, active, three-poin -year-old, female) and right passenger ( to back was not adjustable. Both were re- ms. The second seat center passenger ( the same non-adjustable bench seat whose the ess built into the child safety seat and the ess built into the child safety seat and the ess built into the child safety seat and the ess source in this vehicle's occupants	nt rigl ghwayy n and i urougl uth in ht cer hicle. ed nu er lan f the crete uppler l-mosi his s t, inte 5-mor he sea seat v with	r, traversing in a northerly and souther northern roadways had four through lan a lanes and was physically located betwee the inside through lane of the four-lan ter through lane. A noncontact vehic The case vehicle's driver, in an attem mber of times before losing control of th e of the local southern roadway where the Volvo. The case vehicle continued in longitudinal barrier along the west side mental restraints (air bags) to deploy. The position, and the tilt steering wheel we eat track located in its rearmost positio gral lap-and-shoulder, safety belt syster r-old, female) were both seated on a no ed by their available, active, three-poin th-old, male) was seated facing rearwa t back was not adjustable. This passeng was secured by the available, active, three the child safety seat. According to the
17.	which both vehicles were travelin direction (i.e., the trafficway had to respectively, while the third, center the northern and southern roadway southern roadway. The Volvo we traveling in the left center lane swe to avoid any contact, veered to the vehicle. The case vehicle rotated of crash was initiated. The front of southwesterly direction, and the fir the trafficway, causing the case vehicle as vehicle's driver was seated we located in its middle position. The Both front passengers were restrain The second seat left passenger (61 adjustable bench seat, and the seat lap-and-shoulder, safety belt syste in a child (infant) safety seat on the was restrained by a five-point harm point, lap-and-shoulder, safety bet	ary from their deploying driver and from g was a ten-lane, divided, Interstate hig three roadways). Both the local southern r express roadway had two, reversible, the ays. The case vehicle was traveling so vas also traveling southward in the righ verved into the same lane as the case vehicle into the same lane as the case vehicle and back to the right an undetermine clockwise and crossed into the right cent the case vehicle impacted the left side of out of the case vehicle impacted the left side of the case vehicle impacted the left side of out of the same track located in its forward the front right passenger was seated with ned by their available, active, three-poin -year-old, female) and right passenger ( to back was not adjustable. Both were re- ms. The second seat center passenger ( the same non-adjustable bench seat whose the ess built into the child safety seat and the cell system that was used in conjunction	nt rigl ghwayy a and i urougl uth in ht cerror hicle. ed nu er lan f the crete uppler his s t, inte 7-yea sstrain 5-mor he sea seat v with	r, traversing in a northerly and souther northern roadways had four through lan a lanes and was physically located betwee the inside through lane of the four-lan ter through lane. A noncontact vehic The case vehicle's driver, in an attem mber of times before losing control of th e of the local southern roadway where the Volvo. The case vehicle continued in longitudinal barrier along the west side mental restraints (air bags) to deploy. The position, and the tilt steering wheel we eat track located in its rearmost positio gral lap-and-shoulder, safety belt syster r-old, female) were both seated on a no ed by their available, active, three-poin th-old, male) was seated facing rearwa t back was not adjustable. This passeng was secured by the available, active, three the child safety seat. According to the

Form DOT 1700.7 (8-72)

Reproduction of completed page authorized

# TABLE OF CONTENTS

### IN-03-005

# Page No.

BACKGROUND		1
Summary		1
CRASH CIRCUMST	ANCES	8
CASE VEHICLE: 2	003 Chevrolet K1500 Tahoe 1	0
CASE VEHICLE	е <b>D</b> амаge	1
AUTOMATIC R	estraint System	13
Crash Data ]	Recording	15
CHILD SAFETY	У <b>S</b> ЕАТ 1	15
CASE VEHICLE	E DRIVER KINEMATICS	17
CASE VEHICLE	E Driver Injuries	8
CASE VEHICLE	E FRONT RIGHT PASSENGER KINEMATICS 1	8
CASE VEHICLE	E Front Right Passenger Injuries	9
CASE VEHICLE	E SECOND SEAT LEFT PASSENGER KINEMATICS	9
CASE VEHICLE	e Second Seat Left Passenger Injuries	20
CASE VEHICLE	E SECOND SEAT CENTER PASSENGER KINEMATICS	20
CASE VEHICLE	E SECOND SEAT CENTER PASSENGER INJURIES	21
CASE VEHICLE	E SECOND SEAT RIGHT PASSENGER KINEMATICS	21
CASE VEHICLE	E SECOND SEAT RIGHT PASSENGER INJURIES	22
OTHER VEHICLE:	2002 Volvo S40	22
Event Data Rec	PORDER DATA	26
Crash Diagram		30
SELECTED PHOTO	GRAPHS	
Figure 1:	Elevated view of case vehicle's and Volvo's pre-crash travel	
	lanes on southbound local roadway of Interstate	8
Figure 2:	Volvo's southward travel path in right center lane of Interstate's	
-		8
Figure 3:	Body shop photo showing case vehicle's front right direct	
-		9

TABLE OF CONTENTS (CONTINUED)

# IN-03-005

# Page No.

# SELECTED PHOTOGRAPHS (Continued)

Figure 4:	Direct damage to Volvo's left passenger area from impact by case vehicle
Figure 5:	Body shop photo of full width damage to case vehicle's front 9
Figure 6:	Body shop photo showing case vehicle's front left direct damage
	and left front induced damage
Figure 7:	Elevated southward view showing approximate area of impacts
	and final rest positions for both vehicles 10
Figure 8:	Body shop photo of case vehicle's frame showing damage to
	frame's front cross-member 11
Figure 9:	Case vehicle's driver seating area showing no evidence of
	occupant contact
Figure 10:	Case vehicle's front right passenger seating area showing no
	evidence of occupant contact 12
Figure 11:	Case vehicle's second seating area from right showing no
	occupant contact evidence 13
Figure 12:	Case vehicle's second seating area from left showing no
	occupant contact evidence 13
Figure 13:	Case vehicle's deployed driver air bag showing makeup smear
	within center stitching
Figure 14:	Front surface of case vehicle's deployed front right passenger
	air bag showing probable contact evidence
Figure 15:	Overhead view of infant child safety seat's detachable base
	showing safety belt attachment slots 15
Figure 16:	Overhead view of infant child safety seat used by case vehicle's
	back center passenger showing harness strap locations 16
Figure 17:	Warning label on infant child safety seat used in case vehicle 16
Figure 18:	Overhead view of left side of infant child safety seat used by
	case vehicle's back center passenger 16
Figure 19:	Overhead view of underneath side of shell of infant child safety
	seat used by case vehicle's back center passenger 17
Figure 20:	Safety belt webbing for case vehicle's driver showing trace
	evidence of loading

TABLE OF CONTENTS (CONTINUED)

# IN-03-005

# Page No.

# SELECTED PHOTOGRAPHS (Continued)

Figure 21:	Safety belt webbing for case vehicle's front right passenger
	showing evidence of loading
Figure 22:	Safety belt webbing for case vehicle's back left passenger
	showing evidence of loading 19
Figure 23:	Safety belt webbing for case vehicle's back center passenger
	showing evidence of loading
Figure 24:	Safety belt webbing for case vehicle's back right passenger
	showing evidence of loading 21
Figure 25:	Volvo's front seating area showing non-deployed driver and
	front right passenger air bags and no occupant contact evidence 22
Figure 26:	Outboard surface of Volvo's driver seat back-mounted side
	impact air bag
Figure 27:	Inboard surface of Volvo's driver seat back-mounted side
	impact air bag
Figure 28:	Outboard surface of Volvo's left side inflatable curtain protect-
	ing driver's seating area
Figure 29:	Outboard surface of Volvo's left side inflatable curtain protect-
	ing back left passenger seating area 23
Figure 30:	Inboard surface of Volvo's left side inflatable curtain protect-
	ing driver's seating area
Figure 31:	Inboard surface of Volvo's left side inflatable curtain protect-
	ing back left seating area 24
Figure 32:	Damage to Volvo's left and back surfaces showing greatest
	back damage to back right 24
Figure 33:	EDR-Speed, brake switch status, restraint usage, and Delta V
	at <b>deployment</b>
Figure 34:	EDR-Case vehicle's pre-crash travel speed and brake switch
	status at <b>deployment</b>
Figure 35:	EDR-Case vehicle's Delta V versus Delta T at deployment 27
Figure 36:	EDR-Speed, brake switch status, restraint usage, and Delta V
	at <b>non-deployment</b>

TABLE OF CONTENTS (CONTINUED)

### IN-03-005

# Page No.

# SELECTED PHOTOGRAPHS (Continued)

Figure 37:	EDR-Case vehicle's pre-crash travel speed and brake switch	
	status at <b>non-deployment</b>	29
Figure 38:	EDR-Case vehicle's Delta V versus Delta T at non-deployment	29

#### BACKGROUND

This on-site investigation was brought to NHTSA's attention on January 29, 2003 by NASS CDS sampling activities. This crash involved a 2003 Chevrolet Tahoe (case vehicle) and a 2002 Volvo S40 (other vehicle). The crash occurred in January 2003, at 8:34 p.m., in Illinois and was investigated by the applicable state police department. This crash is of special interest because the case vehicle was equipped with multiple <u>A</u>dvance <u>O</u>ccupant <u>P</u>rotection <u>S</u>ystem (AOPS) features, including optional seat back-mounted side air bags, advanced 208-compliant air bag sensing, as well as well as an <u>Event Data Recorder (EDR)</u> and neither the case vehicle's driver [23-year-old, White (Hispanic) female] nor the front right passenger [26-year-old, White (Hispanic) male] sustained injury from their deploying driver and front right passenger air bags. This contractor inspected the scene and vehicles on 10-11 February 2003 and downloaded the data from the onboard **EDR**. This contractor interviewed the front right passenger and owner of the case vehicle on 10 February 2003. This report is based on the Police Crash Report, interviews with the case vehicle's owner/passenger, scene and vehicle inspections, occupant kinematic principles, and this contractor's evaluation of the evidence.

#### SUMMARY

**Crash Environment:** The trafficway on which both vehicles were traveling was a ten-lane, divided, Interstate highway, traversing in a north-northwesterly and south-southeasterly direction (i.e., the trafficway had three roadways). Both the local southern and northern roadways had four through lanes respectively, while the third, center express roadway had two, reversible, through lanes and was physically located between the northern and southern roadways. At the time of the crash the light condition was dark, but illuminated by overhead street lamps at the area of impact, the atmospheric condition was snowing, and the roadway pavement was snow covered. Traffic density was not determined, and the site of the crash was urban commercial; see **CRASH DIAGRAM** at end.

**Pre-Crash:** The case vehicle was traveling south in the inside through lane of the four-lane southern roadway and intended to proceed straight ahead. The Volvo was also traveling southward, but it was traveling in the right center through lane and intended to proceed straight ahead. According to the case vehicle's front right passenger, a noncontact vehicle traveling just ahead of the case vehicle in the left center lane swerved from right to left into the same lane as the case vehicle. At this point, in an attempt to avoid any contact, the case vehicle's driver veered to the left and back to the right an undetermined number of times before losing control of the vehicle. According to the Police Crash Report and the occupant's interview, the case vehicle rotated approximately 60-75 degrees clockwise and crossed the left center lane prior to entering the right center lane. The crash took place on the interstate trafficway in the right center lane of the local southern roadway.

*Crash:* The front of the case vehicle impacted the left passenger area of the Volvo, causing the Volvo to rotate counterclockwise out of the case vehicle's travel path, while moving in a south-southwesterly direction. The Volvo's driver seat back-mounted, side air bag and the Volvo's left side curtain air bag deployed as a result its left side impact from the case vehicle.

**Post-Crash:** As a result of the initial impact, the case vehicle continued in its southwesterly direction, and the front of the case vehicle impacted the concrete longitudinal barrier along the west side of the trafficway, causing the case vehicle's driver and front right passenger supplemental restraints (air bags) to deploy. Based on the downloaded EDR data, only one stage of the multi-stage air bags was activated. According to the case vehicle's occupant, the case vehicle rotated clockwise off the barrier and came to rest heading west, obliquely oriented to the barrier, straddling the outside southern through lane and the west shoulder of the roadway.

As the Volvo moved in a south-southwesterly direction it also continued to rotate counterclockwise after its initial impact. The Volvo had rotated approximately 85-90 degrees counterclockwise when its back right collided with the same, western, concrete longitudinal barrier. According to the case vehicle's occupant, the Volvo's rotation was reversed by the barrier and it rotated clockwise off the barrier coming to rest heading southeast primarily on the western shoulder but straddling the outside southern lane.

*Case Vehicle:* The 2003 Chevrolet Tahoe was a one-half ton, four wheel drive, four-door sport utility vehicle (VIN: 1GNEK13ZX3J-----). The case vehicle was equipped with four wheel, antilock brakes, dual stage driver and front right passenger air bag inflators, and driver and front right passenger seat belt buckle switch sensors. Furthermore, there was an occupant detection and automatic air bag suppression system for the front right passenger seating position. In addition, front seat back-mounted side impact air bags were optional for this model, but this vehicle was not so equipped. Power-adjustable pedals were optional for this model, but this vehicle was not so equipped. Finally, the case vehicle was also equipped with an Event Data Recorder (EDR).

*Vehicle Exterior:* At the time of this contractor's inspection, the case vehicle was under repair, with a notable replacement of the frame and no bumpers or fenders attached, and the damaged components were no longer available. As a result, no crush measurements were possible, and no exterior photographs of the case vehicle were taken by this contractor. However, this contractor was able to obtain exterior photographs from the vehicle's body shop, and based on the body shop-provided photographs, the CDC for the case vehicle's combined (i.e., overlapping damage is present) frontal impacts is estimated as: **12-FDEW-1** (**0** degrees). No reconstruction program was used on this crash because the NASS, CDS, WinSMASH protocol requires that actual vehicular crush measurements be obtained; however, this contractor's visually estimated Delta V for the combined frontal impacts is between 6.4 km.p.h. (4 m.p.h.) and 19.3 km.p.h. (12 m.p.h.). Based on the available owner photographs and the data from the EDR, this multiple impact collision fits the reconstruction model, and the results appear to be reasonable. The case vehicle was towed due to damage.

*Exterior Damage*: The case vehicle's initial contact with the Volvo involved its front. The case vehicle's front also impacted the concrete longitudinal barrier along the west side of the trafficway, causing the driver and front right passenger supplemental restraints (air bags) to deploy. As discussed above because the case vehicle was under repair, no crush measurements were possible. Because the frame had been replaced, it is unknown if the case vehicle's wheelbase had been altered from the crash. The case vehicle's front bumper, bumper fascia, grille, hood, left and right headlight and turn signal assemblies, and fenders were most likely directly damaged and

crushed rearward. In addition there was damage to the frame's front cross-member. There was induced damage to the hood, both the right and left fenders, and both the left and right front doors. No obvious induced damage or remote buckling was noted to the remainder of the case vehicle's exterior during the inspection. The case vehicle manufacturer's recommended tire size was: P265/70R16, and the case vehicle tires were the recommended size. The case vehicle's tire data are shown in the table below. At the time of inspection, none of the case vehicle's tires were damaged, deflated, or physically restricted.

Tire	Measured Pressure		Recommend Pressure		Tre De	ead pth	Damage	Restricted	Deflated
	kPa	psi	kPa	psi	milli- meters	32 <sup>nd</sup> of an inch			
LF	228	33	241	35	8	10	None	No	No
RF	228	33	241	35	9	11	None	No	No
LR	228	33	241	35	9	11	None	No	No
RR	234	34	241	35	9	11	None	No	No

*Vehicle Interior:* Inspection of the case vehicle's interior revealed that there was no evidence of occupant contact on the interior surfaces of the case vehicle. Finally, there was no evidence of intrusion to the case vehicle's interior, no evidence of compression to the energy absorbing shear capsules in the steering column, and no deformation to the steering wheel rim.

**Supplemental Restraints:** The case vehicle's driver air bag was located in the steering wheel hub. An inspection of the air bag module's cover flaps and the air bag's fabric revealed that the cover flaps opened at the designated tear points, and there was no evidence of damage during the deployment to the air bag or the cover flaps. The driver's air bag was designed with two tethers, with each strap approximately 15 centimeters (5.9 inches) in width. The driver's air bag had two vent ports, approximately 3 centimeters (1.2 inches) in diameter, located at the 11 and 1 o'clock positions. The deployed driver's air bag was round with a diameter of 65 centimeters (25.6 inches). An inspection of the driver's air bag fabric revealed a makeup smear within the 15 centimeter (5.9 inch) center circular stitching and other possible contacts located toward the left side of the air bag's fabric [i.e., 15 centimeters (5.9 inches) inboard and 5 centimeters (2.0 inches) above the lateral centerline of the air bag **and** 11 centimeters (4.3 inches) inboard and 2 centimeters (0.8 inches) below the lateral centerline].

The front right passenger's air bag was located in the middle of the instrument panel. An inspection of the front right air bag module's cover flap and the air bag's fabric revealed that the cover flap opened at the designated tear points, and there was no evidence of damage during the deployment to the air bag or the cover flap. The front right passenger's air bag was designed with one wide tether that measured approximately 39 centimeters (15.4 inches) in width. The front right air bag had two vent ports, approximately 3 centimeters (1.2 inches) in diameter, located at the 9:30 and 2:30 clock positions. The deployed front right air bag was rectangular with a height

of approximately 60 centimeters (23.6 inches) and a width of approximately 50 centimeters (19.7 inches). An inspection of the front right passenger's air bag fabric revealed that there was some kind of fluid stain evidence apparent on the front surface of the air bag's fabric near the center of the lower right quadrant [i.e., 10 centimeters (3.9 inches) from the bottom and 6 centimeters (2.4 inches) inboard from the right edge]. In addition, there was some irregular scuffing at the lower center of the bag [i.e., 8 centimeters (3.1 inches) from the bottom and 18 centimeters (7.1 inches) inboard from the right edge].

**Crash Data Recording:** The data downloaded from the case vehicle's **EDR** showed the vehicle's SIR warning lamp status, driver's seat belt buckle status, vehicle's speed and brake switch status for the five recorded sample periods preceding the **ALGORITHM ENABLE**, ignition cycles at deployment (2<sup>nd</sup> event), time from algorithm enable to deployment (i.e., air bag deployments) for only the system's first stage, and velocity change (i.e., Delta V). Downloaded data of interest indicated the following. The case vehicle was traveling at a speed of 85 km.p.h. (53 m.p.h.), the driver's seat belt status showed it was buckled, the second stage of the multi-stage air bags was not activated, and the Delta V reached a value of 12.47 km.p.h. (7.75 m.p.h.) at the 110 millisecond mark of recorded data. This contractor believes that the recorded Delta V seems reasonable considering the amount of deformation pictured to the case vehicle's front.

Likewise for the non-deployment event (1<sup>st</sup> event), the data downloaded from the case vehicle's **EDR** also showed the vehicle's SIR warning lamp status, driver's seat belt buckle status, vehicle's speed and brake switch status for the five recorded sample periods preceding the **ALGORITHM ENABLE**, ignition cycles at non-deployment, time from algorithm enable to maximum **SDM** (i.e., *SENSING AND DIAGNOSTIC MODULE*) recorded velocity change, and velocity change (i.e., Delta V). Downloaded data of interest indicated the following. The case vehicle was traveling at a speed of 87 km.p.h. (54 m.p.h.), the driver's seat belt status showed it was buckled, and the Delta V reached a value of 6.98 km.p.h. (4.34 m.p.h.) at the 150 millisecond mark of recorded data. This contractor believes that the recorded Delta V seems reasonable considering the amount of deformation pictured to the case vehicle's front.

In this contractor's opinion, the non-deployment event occurred prior to the deployment event (i.e., the case vehicle's impacted with the Volvo was the non-deployment event while the impacted with the longitudinal barrier deployed the air bags). The **EDR** showed that there was a 0.9 second interval between the two events.

*Child Safety Seat:* The second seat center passenger was seated in a rear facing infant child safety seat with a separable base. The child safety seat was manufactured by Evenflo, on April 18, 2002, and was identified by Model name "Cozy Carry" and Model number **4771273P1**. The infant seat was designed with a five-point harness. There were three slots in the seat's back for positioning the harness straps; the harness was positioned in the top slots. The child seat was in the reclined position.

According to the case vehicle's inspection, the latch plate for this seating position's safety belt was the "sliding" type. The case vehicle's safety belt system had a switchable retractor which, at the time of the crash according to the case vehicle's front right passenger, was in the

Automatic Locking Retractor (ALR) mode. According to the case vehicle's front right passenger, the belt webbing had been extended completely out of the retractor, buckled, and then slowly released back into the retractor housing.

The infant child safety seat consisted of a plastic one-piece shell and a one piece plastic base. The vehicle's safety belts were positioned through the base and the removable shell locked into the base when in use in the vehicle. A manufacturer's label was affixed to the top of the child seat's base, illustrating the proper way to install the vehicle's safety belts when the seat is in a rear center seat or front passenger seat. The warning continues to explain the importance of securing the child restraint with a vehicle's safety belt as specified in the vehicle manufacturer's instructions. This warning label was dated 1/02. There were also two large white, multicolored, warning labels-one on each side of the shell, warning the user parent to not place this child seat in a vehicle's front right seat when the vehicle is equipped with a front right passenger air bag. The warning labels were primarily bright white with black writing, advising that serious injury or death could occur if an air bag inflated against this child restraint. The manufacturer's label provided the child seat's height and weight limitations [i.e., approximately 2.3-10 kilograms and 48-65 centimeters (5-22 pounds, 19-26 inches)]. This warning label was dated 10/01. A close inspection of the child safety seat revealed no apparent damage or fractures to the base or the seat's shell.

*Other Vehicle:* The 2002 Volvo S40 was a front wheel drive, four-door sedan (VIN: YV1VS29532F-----). The Volvo was equipped with four wheel, anti-lock brakes. The Volvo was equipped with knee bolsters for both the driver and front right passenger, neither of which were deformed. Automatic restraint was provided by a Supplemental Restraint System (SRS) that consisted of a frontal air bag for the driver and front right passenger seating positions. In addition, the vehicle was equipped with front, seat back-mounted, side impact air bags and side-inflatable curtain air bags which extend from each of the roof side rails. Neither frontal air bag deployed as a result of the Volvo's left side impact with the case vehicle. On the other hand, the driver's seat back-mounted side air bag and the left side inflatable curtain did deploy as a result of the Volvo's left side impact with the case vehicle.

*Exterior Damage:* Based on the vehicle inspection, the CDCs for the Volvo were estimated as: **08-LZEW-2** (**250** degrees) and **04-BDEW-1** (**130** degrees). No crush profile or maximum crush were taken on the Volvo's left side impact because the door surface was cut by pneumatic shears. No crush profile was taken on the impact to the Volvo's back because this impact occurred with a longitudinal barrier and the case vehicle was not involved. The Volvo was towed due to damage.

*Case Vehicle's Driver:* Immediately prior to the crash the case vehicle's driver [23-year-old, White (Hispanic) female; 163 centimeters and 64 kilograms (54 inches, 140 pounds)] was seated in a slightly reclined posture with her back against the seat back, her left foot on the floor, her right foot on the accelerator, and both hands on the steering wheel. Her seat track was located in its forward-most position, the seat back was slightly reclined, and the tilt steering wheel was located in its middle position.

Based on this contractor's vehicle inspection and supported by the interview with the case vehicle's front right passenger and the **EDR** data, the driver was restrained by her available, active, three-point, integral lap-and-shoulder, safety belt system; the belt system was not equipped with a pretensioner. There was no mention by the front right passenger of belt pattern bruising and/or abrasions to the driver's torso, and while the inspection of the driver's seat belt webbing, shoulder belt guide, and latch plate found no obvious loading evidence on the integrated safety belt's webbing or latch plate, the webbing was slightly rippled indicating trace loading.

According to the case vehicle's front right passenger, the driver steered to the left to avoid colliding with the alleged noncontact vehicle and then swerved back to the right and left an undetermined number of times, attempting to regain control of the vehicle. As a result and independent of the use of her available safety belts, her pre-impact body position may have shifted from right to left but, most likely, was well within the confines of her seat position. The case vehicle's impact with the Volvo enabled the case vehicle's driver to continue forward and slightly rightward, probably loading her safety belts, as the case vehicle decelerated The driver most likely remained near her original seating position but leaning slightly forward as the case vehicle departed the roadway toward the concrete longitudinal barrier. The case vehicle's impact with the concrete longitudinal barrier enabled the driver to continue forward and slightly rightward as the case vehicle decelerated. As a result, she contacted her deploying driver air bag, depositing a makeup smear in the bag's center circular area. The driver most likely rebounded rearward toward her seat back as a result of the air bag's deployment. As a result of the barrier impact, the case vehicle rotated clockwise. The driver most likely moved back forward and to her left as the case vehicle slid to final rest. The exact posture of the driver at final rest is unknown, but she was able to exit the vehicle without assistance.

The case vehicle's driver was not transported by ambulance to the hospital. Although she was mildly shaken by the crash, she did not sustain any injuries as a result of this crash. According to the case vehicle's front right passenger, she was examined by EMS personnel at the crash scene and did not seek any further medical treatment.

*Case Vehicle's Front Right Passenger:* The case vehicle's front right passenger [26-year-old, White (Hispanic) male;175 centimeters and 86 kilograms (69 inches, 190 pounds)] was seated in an upright posture with his torso turned to his right, possibly leaning slightly forward, his feet on the floor, his left hand on the armrest, and his right hand on the handle attached to the roof side rail. His seat track was located in its rearmost position, and the seat back was sightly reclined.

The case vehicle's front right passenger was restrained by his available, active, three-point, integral lap-and-shoulder, safety belt system; the belt system was not equipped with a pretensioner. There was no mention by this occupant of belt pattern bruising and/or abrasions to his torso, but the inspection of the front right passenger's integrated seat belt webbing, shoulder belt guide, and latch plate showed evidence of usage on the webbing during this crash.

The right front passenger was not transported to a medical facility and did not sustain any injuries as a result of this crash. According to his interview, he was examined by EMS personnel at the crash scene and did not seek any further medical treatment.

*Case Vehicle's Second Seat Left Passenger:* The case vehicle's second seat left passenger [61-year-old, White (Hispanic) female; 173 centimeters and 59 kilograms (68 inches and 130 pounds)] was seated in an upright posture but turned to the right feeding the infant occupant in the second seat center seat. Her feet were on the floor but her hands were holding a baby bottle. There was no seat track, and the seat back was not adjustable.

This passenger was restrained by her available, active, three-point, lap-and-shoulder, safety belt system. There was no mention by the front right passenger of belt pattern bruising and/or abrasions to the second seat left passenger's torso, but the inspection of the second seat left passenger's seat belt webbing and latch plate showed evidence of usage (i.e., rippling) during this crash.

The second seat left passenger was not transported to a medical facility and, according to the case vehicle's front right passenger, did not sustain any injuries as a result of this crash. She was examined by EMS personnel at the crash scene and did not seek any further medical treatment.

*Case Vehicle's Second Seat Center Passenger:* The case vehicle's second seat center passenger [5-month-old, White (Hispanic) male; 71 centimeters and 9 kilograms (28 inches and 20 pounds)] was seated facing rearward in a child (infant) safety seat. The child's feet and hands were within the child seat. There was no seat track, and the seat back was not adjustable.

This passenger was restrained by a five-point harness built into the child safety seat and the seat was secured by the available, active, three-point, lap-and-shoulder, safety belt system that was used in conjunction with the child safety seat. There was no mention by the front right passenger of belt pattern bruising and/or abrasions to the second seat center passenger's torso, but the inspection of the second seat center passenger's seat belt webbing and latch plate showed evidence of usage on the webbing during this crash.

The second seat center infant passenger was not transported to a medical facility and, according to the case vehicle's front right passenger, did not sustain any injuries as a result of this crash. He was examined by EMS personnel at the crash scene and did not seek any further medical treatment.

*Case Vehicle's Second Seat Right Passenger:* The case vehicle's second seat right passenger [7-year-old, White (Hispanic) female; 114 centimeters and 31 kilograms (45 inches and 69 pounds)] was seated in an upright posture with her feet dangling over the front edge of the seat's cushion, angled downward. In addition, the exact position of her hands is unknown. There was no seat track, and the seat back was not adjustable.

The second seat right passenger was restrained by her available, active, three-point, lap-andshoulder, safety belt system. There was no mention by the front right passenger of belt pattern bruising and/or abrasions to the second seat right passenger's torso, but the inspection of the second seat right passenger's seat belt webbing and latch plate showed only trace evidence of usage during this crash.

Once again, the second seat right passenger was not transported to a medical facility and, according to the case vehicle's front right passenger, did not sustain any injuries as a result of this crash. She was examined by EMS personnel at the crash scene and also did not seek any further medical treatment.

*Volvo's Occupants:* According to the Police Crash Report, the Volvo's driver [53-year-old, (unknown race and/or ethnic origin) female] was restrained by her available, active, three-point, lap-and-shoulder, safety belt system. The driver was not transported by ambulance to the hospital, and she did not sustain any injuries as a result of this crash.

#### **CRASH CIRCUMSTANCES**

*Crash Environment:* The trafficway on which both vehicles were traveling was a ten-lane, divided, Interstate highway, traversing in a northnorthwesterly and south-southeasterly direction (i.e., the trafficway had three roadways). Both the local southern and northern roadways had four through lanes respectively, while the third, center express roadway had two, reversible, through lanes and was physically located between the northern and southern roadways (**Figure 1**). The applicable road segment of this interstate highway was straight and level (i.e., actual slope was not determined, but it was slightly positive to the north-northwest-an upgrade) in the case vehicle's Figure 1: Northward view from perpendicular overpass of interstate trafficway's southbound

overpass of interstate trafficway's southbound local roadway; Note: arrows indicate pre-crash travel lanes for case vehicle-blue and Volvo-red (case photo #12)

direction of travel near the area of impact. The pavement was concrete, but traveled, and the width of the travel lanes for both vehicles was most likely the interstate standard of 3.7 meters (12 feet). The shoulders were improved (i.e., concrete) but their width was not measured. Both the

eastern and western shoulders preceded a concrete longitudinal barrier which protected the roadside to the east and served as a median barrier to the west. The roadway was not bordered by curbs. Pavement markings for the roadway consisted of a solid yellow edge line on the western side and a solid white edge line on eastern side. In addition, the four through lanes were divided by dashed white lines and raised pavement markers. The estimated wet coefficient of friction was 0.40. Traffic controls consisted of a regulatory **SPEED** LIMIT sign (MUTCD, R2-1) in the immediate area of the crash. The posted speed limit was 72 km.p.h. (45 m.p.h.). At the time of the crash the light condition was dark, but illuminated by overhead street lamps at the area of impact, the



Figure 2: Volvo's southward travel path in right center lane showing two overpasses from which elevated photographs were taken (case photo #07a)

#### Crash Circumstances (Continued)

#### IN-03-005

atmospheric condition was snowing, and the roadway pavement was snow covered. Traffic density was not determined, and the site of the crash was urban commercial; see **CRASH DIAGRAM** at end.

**Pre-Crash:** The case vehicle was traveling south in the inside through lane of the four-lane southern roadway and intended to proceed straight ahead (**Figure 1** above). The Volvo was also traveling southward, but it was traveling in the right center through lane and intended to proceed straight ahead (**Figure 2** above). According to the case vehicle's front right passenger, a noncontact vehicle traveling just ahead of the case vehicle in the left center lane swerved from right to left into the same lane as the case vehicle. At this point, in an attempt to avoid any contact, the case vehicle's driver veered to the left and back to the right an undetermined number of times before losing control of the vehicle. According to the Police Crash Report and the occupant's interview, the case vehicle rotated approximately 60-75 degrees clockwise and crossed the left center lane prior to entering the right center lane. The crash took place on the interstate trafficway in the right center lane of the local southern roadway.




figure 3: Body shop photo showing case vehicle's front right direct damage and induced damage to right fender and right front door (case photo #109)

*Crash:* The front (Figure 3) of the case vehicle impacted the left passenger area (Figure 4) of the Volvo, causing the Volvo to rotate counter-clockwise out of the case vehicle's travel path, while moving in a south-southwesterly direction. The Volvo's driver seat back-mounted, side air bag and the Volvo's left side curtain air bag deployed as a result its left side impact from the case vehicle.

*Post-Crash:* As a result of the initial impact, the case vehicle continued in its southwesterly direction, and the front (**Figure 5** and **Figure 6** below) of the case vehicle impacted the concrete



Figure 4: Impact on Volvo's left passenger area caused by front of case vehicle; Note: impact deployed Volvo's driver seat back-mounted side air bag and left side curtain air bag (case photo #63)



**Figure 5:** Body shop photo of case vehicle's frontal damage showing damage across entire front (case photo #108)

#### Crash Circumstances (Continued)

longitudinal barrier along the west side of the trafficway, causing the case vehicle's driver and front right passenger supplemental restraints (air bags) to deploy. Based on the downloaded EDR data, only one stage of the multi-stage air bags was activated. According to the case vehicle's occupant, the case vehicle rotated clockwise off the barrier and came to rest heading west, obliquely oriented to the barrier, straddling the outside southern through lane and the west shoulder of the roadway.

Volvo moved in As the a southsouthwesterly direction it also continued to rotate counterclockwise after its initial impact. The Volvo had rotated approximately 85-90 degrees counterclockwise when its back right collided with the same, western, concrete longitudinal barrier (Figure 7). According to the case vehicle's occupant, the Volvo's rotation was reversed by the barrier and it rotated clockwise off the barrier coming to rest heading southeast primarily on the western shoulder but straddling the outside southern lane.

#### **CASE VEHICLE**

The 2003 Chevrolet Tahoe was a one-half ton, four wheel drive, eight-passenger, four-door sport utility vehicle (VIN: 1GNEK13ZX3J-----)



Figure 6: Body shop photo showing case vehicle's front left direct damage and induced damage to left fender and left front door (case photo #111)




Figure 7: Southward view from oblique overpass showing approximate area of impacts and final rest for both vehicles; Note: arrow indicates suspected impact location between one of the vehicles and longitudinal barrier (case photo #11a)

equipped with a 5.3L, V-8 engine and a four-speed automatic transmission. Braking was achieved by a power-assisted, front and rear disc, four-wheel, anti-lock system. The case vehicle was **Certified Advanced 208-Compliant** and was equipped with dual stage driver and front right passenger air bag inflators and driver and front right passenger seat belt buckle switch sensors. Furthermore, there was an occupant detection and automatic air bag suppression system for the front right passenger seating position. In addition, front seat back-mounted side impact air bags were optional for this model, but this vehicle was not so equipped. Power-adjustable pedals were also optional for this model, but this vehicle was not so equipped. Finally, the case vehicle was also equipped with an **Event Data Recorder (EDR)**. The case vehicle's wheelbase was 295 centimeters (116.0 inches). The actual odometer reading at inspection is unknown because the odometer was electronic, but the reading was estimated as 3,219 kilometers (2,000 miles).

The various sensors in the case vehicle's advanced occupant restraint system analyze a combination of factors including the predicted crash severity and driver and front right passenger seat belt usage to determine the front air bag inflation level appropriate for the severity of the

IN-03-005

#### Case Vehicle (Continued)

crash. For the front right seating position, an occupant weight sensor in the seat determines first, if a passenger is on the seat and, second, if the weight of the passenger is below a set value [i.e., the specific weight value is not known for the case vehicle, but must be 30 kilograms (66 pounds) or less]. If no front right occupant is seated or the occupant's weight is below the set value, then the sensor will suppress deployment of the front right passenger air bag. An occupant pressure sensor and a seat belt tension sensor provide data to the electronic control module. The electronic control module (a) compares the seat pressure and seat belt tension data to threshold values, (b) determines if the front right air bag should be suppressed or enabled, and (c) communicates the decision to the air bag control module. The air bag will be suppressed when the seat pressure is at or below the established threshold <u>or</u> there is above normal tension on the safety belt (e.g., a secured child seat). The air bag will be enabled if the pressure is above the threshold <u>and</u> the seat belt tension is normal (e.g., a restrained adult occupant) or below (e.g., unrestrained occupant).

Inspection of the vehicle's interior revealed adjustable front bucket seats with adjustable head restraints; non-adjustable bench seats with adjustable head restraints for the outboard seating positions for both the back and second seating area; and continuous loop, three-point, lap-and-shoulder, safety belt systems at all eight front, second seat, and back positions. The front outboard safety belts were integrated within the front seats. The vehicle was equipped with knee bolsters for both the driver and front right passenger, neither of which showed evidence of occupant contact or deformation. Automatic restraint was provided by a Supplemental Restraint System (SRS) that consisted of a frontal air bag for the driver and front right passenger seating positions. Both frontal air bags deployed as a result of the case vehicle's frontal impact with the concrete longitudinal barrier.

#### **CASE VEHICLE DAMAGE**

*Exterior Damage*: The case vehicle's initial contact with the Volvo involved its front. The case vehicle's front also impacted the concrete longitudinal barrier along the west side of the trafficway, causing the driver and front right passenger supplemental restraints (air bags) to deploy. As discussed above because the case vehicle was under repair, no crush measurements were possible. Because the frame had been replaced, it is unknown if the case vehicle's wheelbase had been

altered from the crash. The case vehicle's front bumper, bumper fascia, grille, hood, left and right headlight and turn signal assemblies, and fenders were most likely directly damaged and crushed rearward (**Figures 3**, **5**, and **6** above). In addition there was damage to the frame's front crossmember (**Figure 8**). There was induced damage to the hood, both the right and left fenders, and both the left and right front doors. No obvious induced damage or remote buckling was noted to the remainder of the case vehicle's exterior during the inspection. The case vehicle manufacturer's recommended tire size was: P265/70R16, and the case vehicle tires were the recommended size.



Figure 8: Body shop photo of case vehicle's frame showing damage to frame's front cross-member (case photo #113)

#### IN-03-005

#### Case Vehicle Damage (Continued)

The case vehicle's tire data are shown in the table below. At the time of inspection, none of the case vehicle's tires were damaged, deflated, or physically restricted.

Tire	Measured Pressure		Recommend Pressure		Tread Depth		Damage	Restricted	Deflated
	kPa	psi	kPa	psi	milli- meters	32 <sup>nd</sup> of an inch			
LF	228	33	241	35	8	10	None	No	No
RF	228	33	241	35	9	11	None	No	No
LR	228	33	241	35	9	11	None	No	No
RR	234	34	241	35	9	11	None	No	No

*Interior Damage:* Inspection of the case vehicle's interior revealed that there was no evidence of occupant contact on the interior surfaces of the case vehicle (Figures 9 and 10 and Figures 11 and 12 below). Finally, there was no evidence of intrusion to the case vehicle's interior, no evidence of compression to the energy absorbing shear capsules in the steering column, and no deformation to the steering wheel rim.



**Figure 9:** Case vehicle's driver seating area showing no apparent evidence of occupant contact to the steering wheel, instrument panel, or green-house components (case photo #23)



Figure 10: Case vehicle's front right passenger seating area showing no apparent occupant contact evidence to the instrument panel or greenhouse components (case photo #25)

#### Case Vehicle Damage (Continued)

Damage Classification: At the time of this contractor's inspection, the case vehicle was under repair, with a notable replacement of the frame and no bumpers or fenders attached, and the damaged components were no longer available. As a result, no crush measurements were possible, and no exterior photographs of the case vehicle were taken by this contractor. However, this contractor was able to obtain exterior photographs from the vehicle's body shop, and based on the body shop-provided photographs, the CDC for the case vehicle's combined (i.e., overlapping damage is present) frontal impacts is estimated as: 12-FDEW-1 (0 degrees). No reconstruction program was used on this crash because the NASS, CDS, WinSMASH protocol requires that actual vehicular crush measurements be obtained; however, this contractor's visually estimated Delta V for the combined frontal impacts is between 6.4 km.p.h. (4 m.p.h.) and 19.3 km.p.h. (12 m.p.h.). Based on the available owner photographs and the data from the EDR, this multiple impact collision fits the reconstruction model, and the results appear to be reasonable. The case vehicle was towed due to damage.

#### **AUTOMATIC RESTRAINT SYSTEM**

The case vehicle was equipped with a Supplemental Restraint System (SRS) that contained dual stage frontal air bags at the driver and front right passenger positions. Both frontal Figure 11: Case vehicle's second seating area showing no apparent contact evidence to the driver's seat back, interior surface of the left rear door, or greenhouse components (case photo #58)



Figure 12: Case vehicle's second seating area showing no apparent occupant contact evidence to the front right passenger's seat back, interior surface of the right rear door, or greenhouse components (case photo #59)

air bags deployed as a result of the frontal impact with the longitudinal barrier along the east side of the trafficway. Only one stage of the dual-stage air bags was activated. The case vehicle's driver air bag was located in the steering wheel hub. The module cover consisted of asymmetrical, essentially, "I"-configuration cover flaps made of thick vinyl. Both the left and right flaps were trapezoidal in shape with overall dimensions of 7 centimeters (2.8 inches) at the top horizontal seam, 5 centimeters (2.0 inches) at the bottom horizontal seam, and 12 centimeters (4.7 inches) vertically along the seam that separated the two flaps. An inspection of the air bag module's cover flaps and the air bag's fabric revealed that the cover flaps opened at the designated tear points, and there was no evidence of damage during the deployment to the air bag or the cover flaps. The driver's air bag was designed with two tethers, with each strap approximately 15 centimeters (5.9 inches) in width. The driver's air bag had two vent ports, approximately 3 centimeters (1.2 inches) in diameter, located at the 11 and 1 o'clock positions. The deployed driver's air bag was round with a diameter of 65 centimeters (25.6 inches). An inspection of the

#### Automatic Restraint System (Continued)

driver's air bag fabric revealed a makeup smear within the 15 centimeter (5.9 inch) center circular stitching and other possible contacts located toward the left side of the air bag's fabric [i.e., 15 centimeters (5.9 inches) inboard and 5 centimeters (2.0 inches) above the lateral centerline of the air bag **and** 11 centimeters (4.3 inches) inboard and 2 centimeters (0.8 inches) below the lateral centerline-**Figure 13**].

The front right passenger's air bag was located in the middle of the instrument panel. There was a single, essentially rectangular, modular cover flap. The cover flap was made of a semi-pliable vinyl. The flap's dimensions were 39 centimeters (15.4 inches) at the lower

horizontal seam and 13.5 centimeters (5.3 inches) along both vertical seams. The profile of the case vehicle's instrument panel was flush with the leading edge of the cover flap. The distance between the mid-center of the front right seat back, as positioned at the time of the vehicle inspection, and the front surface of the air bag's fabric at full excursion was 25 centimeters (9.8 inches). An inspection of the front right air bag module's cover flap and the air bag's fabric revealed that the cover flap opened at the designated tear points, and there was no evidence of damage during the deployment to the air bag or the cover flap. The front right passenger's air bag was designed with one wide tether that measured approximately 39 centimeters (15.4 inches) in width. The front right air bag had two vent ports, approximately 3 centimeters (1.2 inches) in

diameter, located at the 9:30 and 2:30 clock positions. The deployed front right air bag was rectangular with a height of approximately 60 centimeters (23.6 inches) and a width of approximately 50 centimeters (19.7 inches). An inspection of the front right passenger's air bag fabric revealed that there was some kind of fluid stain evidence apparent on the front surface of the air bag's fabric near the center of the lower right quadrant [i.e., 10 centimeters (3.9 inches) from the bottom and 6 centimeters (2.4 inches) inboard from the right edge]. In addition, there was some irregular scuffing at the lower center of the bag [i.e., 8 centimeters (3.1 inches) from the bottom and 18 centimeters (7.1 inches) inboard from the right edge-Figure 14].



Figure 13: Case vehicle's deployed driver air bag showing makeup smear within center circular stitching and possible contacts toward 9 o'clock position (case photo #29)



Figure 14: Front surface of case vehicle's deployed front right passenger air bag showing a stain and a scuff in the middle of the lower right quadrant and toward the 6 o'clock position, respectively (case photo #39)

IN-03-005

#### **CRASH DATA RECORDING**

The data downloaded from the case vehicle's **EDR** showed the vehicle's SIR warning lamp status, driver's seat belt buckle status, vehicle's speed and brake switch status for the five recorded sample periods preceding the **ALGORITHM ENABLE**, ignition cycles at deployment (2<sup>nd</sup> event), time from algorithm enable to deployment (i.e., air bag deployments) for only the system's first stage, and velocity change (i.e., Delta V). Downloaded data of interest indicated the following. The case vehicle was traveling at a speed of 85 km.p.h. (53 m.p.h.), the driver's seat belt status showed it was buckled, the second stage of the multi-stage air bags was not activated, and the Delta V reached a value of 12.47 km.p.h. (7.75 m.p.h.) at the 110 millisecond mark of recorded data; see **EVENT DATA RECORDER DATA** (**Figures 33** through **35**) below. This contractor believes that the recorded Delta V seems reasonable considering the amount of deformation pictured to the case vehicle's front.

Likewise for the non-deployment event (1<sup>st</sup> event), the data downloaded from the case vehicle's **EDR** also showed the vehicle's SIR warning lamp status, driver's seat belt buckle status, vehicle's speed and brake switch status for the five recorded sample periods preceding the **ALGORITHM ENABLE**, ignition cycles at non-deployment, time from algorithm enable to maximum **SDM** (i.e., *SENSING AND DIAGNOSTIC MODULE*) recorded velocity change, and velocity change (i.e., Delta V). Downloaded data of interest indicated the following. The case vehicle was traveling at a speed of 87 km.p.h. (54 m.p.h.), the driver's seat belt status showed it was buckled,

and the Delta V reached a value of 6.98 km.p.h. (4.34 m.p.h.) at the 150 millisecond mark of recorded data; see **EVENT DATA RECORDER DATA** (**Figures 36** through **38**) below. This contractor believes that the recorded Delta V seems reasonable considering the amount of deformation pictured to the case vehicle's front.

In this contractor's opinion, the nondeployment event occurred prior to the deployment event (i.e., the case vehicle's impacted with the Volvo was the non-deployment event while the impacted with the longitudinal barrier deployed the air bags). The **EDR** showed that there was a 0.9 second interval between the two events.

#### **CHILD SAFETY SEAT**

The second seat center passenger was seated in a rear facing infant child safety seat with a separable base (**Figure 15**). The child safety seat was manufactured by Evenflo, on April 18, 2002, and was identified by Model name"Cozy Carry" and Model number **4771273P1**. The infant seat



Figure 15: Overhead view of infant child safety seat's detachable base; arrows indicate where case vehicle's safety belts attach through slots in base (case photo #101)

#### IN-03-005

#### Child Safety Seat (Continued)

was designed with a five-point harness. There were three slots in the seat's back for positioning the harness straps; the harness was positioned in the top slots (**Figure 16**). The child seat was in the reclined position.

According to the case vehicle's inspection, the latch plate for this seating position's safety belt was the "sliding" type. The case vehicle's safety belt system had a switchable retractor which, at the time of the crash according to the case vehicle's front right passenger, was in the **Automatic Locking Retractor** (ALR) mode. According to the case vehicle's front right passenger, the belt webbing had been extended completely out of the retractor, buckled, and then slowly released back into the retractor housing.

The infant child safety seat consisted of a plastic one-piece shell and a one piece plastic base. The vehicle's safety belts were positioned through the base and the removable shell locked into the base when in use in the vehicle. A manufacturer's label was affixed to the top of the child seat's base, illustrating the proper way to install the vehicle's safety belts when the seat is in a rear center seat or front passenger seat (Figure The warning continues to explain the 17). importance of securing the child restraint with a vehicle's safety belt as specified in the vehicle manufacturer's instructions. This warning label was dated 1/02. There were also two large white, multicolored, warning labels-one on each side of the shell, warning the user parent to not place this child seat in a vehicle's front right seat when the vehicle is equipped with a front right passenger air bag (Figure 18). The warning labels were primarily bright white with black writing, advising that serious injury or death could occur if an air bag inflated against this child restraint. The manufacturer's label provided the child seat's height and weight limitations [i.e., approximately 2.3-10 kilograms and 48-65 centimeters (5-22 pounds, 19-26 inches)]. This warning label was dated 10/01. A close inspection of the child safety



Figure 16: Overhead view of infant child safety seat used by case vehicle's back center passenger; Note: harness straps positioned through top of three provided slots (case photo #103)



**Figure 17:** Warning label mounted on top of detachable base of infant child safety seat used in case vehicle (case photo #107)



**Figure 18:** Overhead view of left side of infant child seat used by case vehicle's back center passenger showing warning label and red and white leveling arrow at bottom of label; Note: child's head is positioned toward arrow (case photo #104)

#### Child Safety Seat (Continued)

seat revealed no apparent damage or fractures to the base or the seat's shell (Figure 19). The position of the child seat's carrying handle (Figures 16 and 18 above) at the time of the crash is unknown. This contractor has no indication that the handle was other than in its down position.

#### **CASE VEHICLE DRIVER KINEMATICS**

Immediately prior to the crash the case vehicle's driver [23-year-old, White (Hispanic) female; 163 centimeters and 64 kilograms (54 inches, 140 pounds)] was seated in a slightly reclined posture with her back against the seat back, her left foot on the floor, her right foot on the accelerator, and both hands on the steering wheel. Her seat track was located in its forward-most position, the seat back was slightly reclined, and the tilt steering wheel was located in its middle position.

Based on this contractor's vehicle inspection and supported by the interview with the case vehicle's front right passenger and the **EDR** data, the driver was restrained by her available, active, three-point, integral lap-and-shoulder, safety belt system; the belt system was not equipped with a pretensioner. There was no mention by the front right passenger of belt pattern bruising and/or abrasions to the driver's torso, and while the inspection of the driver's seat belt webbing, shoulder belt guide, and latch plate found no obvious loading evidence on the integrated safety belt's webbing or latch plate, the webbing was slightly rippled indicating trace loading (**Figure 20**).



Figure 19: Overhead view of underneath side of shell of infant child safety seat used by case vehicle's back center passenger; Note: no apparent damage (case photo #105)



driver showing trace evidence (i.e., slight rippling) of loading (case photo #13)

According to the case vehicle's front right passenger, the driver steered to the left to avoid colliding with the alleged noncontact vehicle and then swerved back to the right and left an undetermined number of times, attempting to regain control of the vehicle. As a result and independent of the use of her available safety belts, her pre-impact body position may have shifted from right to left but, most likely, was well within the confines of her seat position. The case vehicle's impact with the Volvo enabled the case vehicle's driver to continue forward and slightly rightward, probably loading her safety belts, as the case vehicle decelerated. The driver most likely remained near her original seating position but leaning slightly forward as the case vehicle departed the roadway toward the concrete longitudinal barrier. The case vehicle's impact with the concrete longitudinal barrier enabled the driver to continue forward and slightly rightward as the case vehicle decelerated. As a result, she contacted her deploying driver air bag, depositing a

#### **Case Vehicle Driver Kinematics (Continued)**

makeup smear in the bag's center circular area. The driver most likely rebounded rearward toward her seat back as a result of the air bag's deployment. As a result of the barrier impact, the case vehicle rotated clockwise. The driver most likely moved back forward and to her left as the case vehicle slid to final rest. The exact posture of the driver at final rest is unknown, but she was able to exit the vehicle without assistance.

#### **CASE VEHICLE DRIVER INJURIES**

The case vehicle's driver was not transported by ambulance to the hospital. Although she was mildly shaken by the crash, she did not sustain any injuries as a result of this crash. According to the case vehicle's front right passenger, she was examined by EMS personnel at the crash scene and did not seek any further medical treatment.

#### **CASE VEHICLE FRONT RIGHT PASSENGER KINEMATICS**

The case vehicle's front right passenger [26year-old, White (Hispanic) male;175 centimeters and 86 kilograms (69 inches, 190 pounds)] was seated in an upright posture with his torso turned to his right, possibly leaning slightly forward, his feet on the floor, his left hand on the armrest, and his right hand on the handle attached to the roof side rail. His seat track was located in its rearmost position, and the seat back was sightly reclined.

The case vehicle's front right passenger was restrained by his available, active, three-point, integral lap-and-shoulder, safety belt system; the belt system was not equipped with a pretensioner. There was no mention by this occupant of belt pattern bruising and/or abrasions to his torso, but the inspection of the front right passenger's integrated seat belt webbing, shoulder belt guide, and latch plate showed evidence of usage on the webbing during this crash (Figure 21).

According to the case vehicle's front right passenger, the driver steered to the left to avoid

Figure 21: Safety belt webbing for case vehicle's colliding with the alleged noncontact vehicle and then swerved back to the right and left an undetermined number of times, attempting to regain control of the vehicle. As a result and independent of the use of his available safety belts, the front right passenger's pre-impact body position may have shifted from right to left but, most likely, was well within the confines of his seat position. The case vehicle's impact with the Volvo enabled the case vehicle's front right

passenger to continue forward and slightly rightward, probably loading his safety belts, as the case

18



front right passenger showing a wavy pattern indicative of occupant loading (case photo #17)

#### Case Vehicle Front Right Passenger Kinematics (Continued)

vehicle decelerated The front right passenger most likely remained near his original seating position but leaning slightly forward as the case vehicle departed the roadway toward the concrete longitudinal barrier. The case vehicle's impact with the concrete longitudinal barrier enabled the front right passenger to continue forward and slightly rightward as the case vehicle decelerated. As a result, he contacted his deploying front right passenger air bag, depositing some scuffing near the lower center of the bag's front surface. The front right passenger most likely rebounded rearward toward his seat back as a result of the air bag's deployment. As a result of the barrier impact, the case vehicle rotated clockwise. The front right passenger most likely moved back forward and to his left as the case vehicle slid to final rest. The exact posture of the front right passenger at final rest is unknown, but he was able to exit the vehicle without assistance.

#### CASE VEHICLE FRONT RIGHT PASSENGER INJURIES

The right front passenger was not transported to a medical facility and did not sustain any injuries as a result of this crash. According to his interview, he was examined by EMS personnel at the crash scene and did not seek any further medical treatment.

#### CASE VEHICLE SECOND SEAT LEFT PASSENGER KINEMATICS

The case vehicle's second seat left passenger [61-year-old, White (Hispanic) female; 173 centimeters and 59 kilograms (68 inches and 130 pounds)] was seated in an upright posture but turned to the right feeding the infant occupant in the second seat center seat. Her feet were on the floor but her hands were holding a baby bottle. There was no seat track, and the seat back was not adjustable.

This passenger was restrained by her available, active, three-point, lap-and-shoulder, safety belt system. There was no mention by the front right passenger of belt pattern bruising and/or abrasions to the second seat left passenger's torso, but the inspection of the second seat left passenger's seat belt webbing and latch plate showed evidence of usage (i.e., rippling) during this crash (**Figure 22**).

According to the case vehicle's front right passenger, the driver steered to the left to avoid colliding with the alleged noncontact vehicle and then swerved back to the right and left an



Figure 22: Seat belt webbing for case vehicle's back left passenger showing a wavy pattern indicative of occupant loading (case photo #51)

undetermined number of times, attempting to regain control of the vehicle. As a result and independent of the use of her available safety belts, the second seat left passenger's pre-impact body position most likely shifted from right to left but, most likely, was well within the confines of her seat position. The case vehicle's impact with the Volvo enabled the case vehicle's second seat left passenger to continue forward and slightly rightward, probably loading her safety belts, as the case vehicle decelerated The second seat left passenger most likely remained near her

#### Case Vehicle Second Seat Left Passenger Kinematics (Continued)

original seating position but leaning slightly forward as the case vehicle departed the roadway toward the concrete longitudinal barrier. The case vehicle's impact with the concrete longitudinal barrier enabled the second seat left passenger to continue forward and slightly rightward as the case vehicle decelerated. As a result, she reloaded her safety belts as the case vehicle decelerated. The second seat left passenger most likely rebounded rearward toward her seat back as a result of loading her safety belts as the case vehicle rebounded from the longitudinal barrier. As a result of the barrier impact, the case vehicle rotated clockwise. The second seat left passenger most likely moved back forward and to her left as the case vehicle slid to final rest. The exact posture of the second seat left passenger at final rest is unknown, but she was able to exit the vehicle with some assistance.

#### **CASE VEHICLE SECOND SEAT LEFT PASSENGER INJURIES**

The second seat left passenger was not transported to a medical facility and, according to the case vehicle's front right passenger, did not sustain any injuries as a result of this crash. She was examined by EMS personnel at the crash scene and did not seek any further medical treatment.

#### CASE VEHICLE SECOND SEAT CENTER PASSENGER KINEMATICS

The case vehicle's second seat center passenger [5-month-old, White (Hispanic) male; 71

centimeters and 9 kilograms (28 inches and 20 pounds)] was seated facing rearward in a child (infant) safety seat. The child's feet and hands were within the child seat. There was no seat track, and the seat back was not adjustable.

This passenger was restrained by a fivepoint harness built into the child safety seat and the seat was secured by the available, active, three-point, lap-and-shoulder, safety belt system that was used in conjunction with the child safety seat. There was no mention by the front right passenger of belt pattern bruising and/or abrasions to the second seat center passenger's torso, but the inspection of the second seat center passenger's seat belt webbing and latch plate showed evidence of usage on the webbing during this crash (**Figure 23**).

According to the case vehicle's front right passenger, the driver steered to the left to avoid colliding with the alleged noncontact vehicle and then swerved back to the right and left an undetermined number of times, attempting to



Figure 23: Seat belt webbing for case vehicle's back center passenger showing stress marks indicative of restraint usage (case photo #54)

#### Case Vehicle Second Seat Center Passenger Kinematics (Continued)

regain control of the vehicle. As a result and independent of the use of his available safety belts, the second seat center passenger's pre-impact body position most likely shifted from right to left but remained well within the confines of his child safety seat. The case vehicle's impact with the Volvo enabled the back of the case vehicle's second seat center passenger to continue forward, loading the back of his child safety seat, and slightly rightward as the case vehicle decelerated. The second seat center passenger most likely remained against the back of his child safety seat as the case vehicle departed the roadway toward the concrete longitudinal barrier. The case vehicle's impact with the concrete longitudinal barrier enabled the second seat center passenger to reload the back of his child safety seat and his safety belts as the case vehicle decelerated. The second seat center passenger most likely rebounded rearward loading the child seat's five-point harness as the case vehicle rebounded from the longitudinal barrier. As a result of the barrier impact, the case vehicle rotated clockwise. The second seat center passenger most likely moved back forward and to his right (i.e., left side of the rear facing child safety seat) as the case vehicle slid to final rest. The exact posture of the second seat center passenger at final rest is unknown, but he was able to exit the vehicle with parental assistance.

#### CASE VEHICLE SECOND SEAT CENTER PASSENGER INJURIES

The second seat center infant passenger was not transported to a medical facility and, according to the case vehicle's front right passenger, did not sustain any injuries as a result of this crash. He was examined by EMS personnel at the crash scene and did not seek any further medical treatment.

#### CASE VEHICLE SECOND SEAT RIGHT PASSENGER KINEMATICS

The case vehicle's second seat right passenger [7-year-old, White (Hispanic) female; 114 centimeters and 31 kilograms (45 inches and 69 pounds)] was seated in an upright posture with her feet dangling over the front edge of the seat's cushion, angled downward. In addition, the exact position of her hands is unknown. There was no seat track, and the seat back was not adjustable.

The second seat right passenger was restrained by her available, active, three-point, lap-and-shoulder, safety belt system; however, given this child's stature, it is unknown if but unlikely that the torso portion of the safety belt engaged this child's shoulder as designed. There was no mention by the front right passenger of belt pattern bruising and/or abrasions to the second seat right passenger's torso, but the inspection of the second seat right passenger's seat belt webbing and latch plate showed only trace evidence of usage during this crash (**Figure 24**).



Figure 24: Seat belt webbing for case vehicle's back right passenger showing stress marks indicative of occupant loading (case photo #48)

#### Case Vehicle Second Seat Right Passenger Kinematics (Continued)

According to the case vehicle's front right passenger, the driver steered to the left to avoid colliding with the alleged noncontact vehicle and then swerved back to the right and left an undetermined number of times, attempting to regain control of the vehicle. As a result and independent of the use of her available safety belts, the second seat right passenger's pre-impact body position most likely shifted from right to left but, most likely, was well within the confines of her seat position. The case vehicle's impact with the Volvo enabled the case vehicle's second seat right passenger to continue forward and slightly rightward, probably loading her safety belts, as the case vehicle decelerated The second seat right passenger most likely remained near her original seating position but leaning slightly forward as the case vehicle departed the roadway toward the concrete longitudinal barrier. The case vehicle's impact with the concrete longitudinal barrier enabled the second seat right passenger to continue forward and slightly rightward as the case vehicle decelerated. As a result, she reloaded-at least the torso portion of, her safety belts as the case vehicle decelerated. The second seat right passenger most likely rebounded rearward toward her seat back as a result of loading her safety belts as the case vehicle rebounded from the longitudinal barrier. As a result of the barrier impact, the case vehicle rotated clockwise. The second seat right passenger most likely moved back forward and to her left as the case vehicle slid to final rest. The exact posture of the second seat right passenger at final rest is unknown, but she was able to exit the vehicle with some assistance.

#### CASE VEHICLE SECOND SEAT RIGHT PASSENGER INJURIES

Once again, the second seat right passenger was not transported to a medical facility and, according to the case vehicle's front right passenger, did not sustain any injuries as a result of this crash. She was examined by EMS personnel at the crash scene and also did not seek any further medical treatment.

#### **OTHER VEHICLE**

The 2002 Volvo S40 was a front wheel drive, five-passenger, four-door sedan (VIN: YV1VS29532F-----) equipped with a 1.9L, I-4 engine and a five-speed automatic transmission. Braking was achieved by a power-assisted, front and rear disc, four-wheel, anti-lock system. The case vehicle's wheelbase was 256 centimeters (100.9 inches), and the odometer reading at inspection was 15,308 kilometers (9,512 miles).

The Volvo was equipped with advanced occupant protection system features including dual stage driver and front right passenger air bag inflators, pretensioners, seat belt height adjustors,



Figure 25: Volvo's front seating area showing nondeployed driver and front right passenger air bags; Note: steering wheel, instrument panel, and greenhouse area show no apparent evidence of occupant contact (case photo #70a)

and a LATCH system. In addition, the vehicle was equipped with front, seat back-mounted, side impact air bags and side-inflatable curtain air bags which extend from each of the roof side rails. Furthermore, the Volvo was equipped with knee bolsters for both the driver and front right

#### Other Vehicle (Continued)

passenger and manual, three-point, lap-and-shoulder, safety belt systems for all five occupant seating positions. The interior was equipped with bucket seats for the driver and front right passenger, and the back split bench seat was non-adjustable.

Neither frontal air bag deployed (**Figure 25** above) as a result of the Volvo's left side impact (**Figure 4** above) with the case vehicle nor was either driver or front right passenger knee bolsters damaged or deformed.



Figure 26: Outboard surface of Volvo's driver seat back-mounted side impact air bag showing no evidence of intrusion or contact (case photo #82)



Figure 28: Outboard surface of Volvo's left side inflatable curtain protecting driver's seating area (case photo #78)



**Figure 27:** Inboard surface of Volvo's driver seat back-mounted side impact air bag showing no apparent occupant contact evidence (case photo #77)



Figure 29: Outboard surface of Volvo's left side inflatable curtain protecting back left seating area (case photo #91)

#### Other Vehicle (Continued)

On the other hand, the driver's seat back-mounted side air bag (Figures 26 and 27 above) and the left side inflatable curtain (Figures 28 and 29 above and Figures 30 and 31) did deploy as a result of the Volvo's left side impact with the case vehicle.



Figure 30: Inboard surface of Volvo's left side inflatable curtain protecting driver's seating area; Note: a hair and a possible lip print were found on the curtain's fabric (case photo #84)

Based on the vehicle Exterior Damage: inspection, the CDCs for the Volvo were estimated as: 08-LZEW-2 (250 degrees) and 04-BDEW-1 (130 degrees). No crush profile or maximum crush were taken on the Volvo's left side impact because the door surface was cut by pneumatic shears. No crush profile was taken on the impact to the Volvo's back (Figure 32) because this impact occurred with a longitudinal barrier and the case vehicle was not involved. The Volvo manufacturer's recommended tire size was: P195/60R15, and the Volvo's tires were the recommended size. The Volvo's tire data are shown in the table below. At the time of inspection, none of the Volvo's tires were



Figure 31: Inboard surface of Volvo's left side inflatable curtain protecting back left seating area; Note: no apparent evidence of occupant contact (case photo #89)



Figure 32: Damage to Volvo's left and back surfaces viewed from left of back; Note: greatest damage to Volvo's back occurred to back right bumper (case photo #64)

damaged, deflated, or physically restricted. The Volvo was towed due to damage.

Tire	Meast Press		Recom Press		Tre De		Damage	Restricted	Deflated
	kPa	psi	kPa	psi	milli- meters	32 <sup>nd</sup> of an inch			
LF	207	30	221	32	7	9	None	No	No
RF	214	31	221	32	7	9	None	No	No

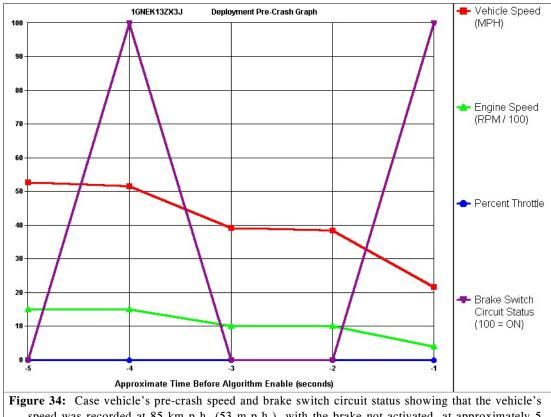
Tire	Meast Press		Recom Press		Tre De		Damage	Restricted	Deflated
	kPa	psi	kPa	psi	milli- meters	32 <sup>nd</sup> of an inch			
LR	207	30	200	29	7	9	None	No	No
RR	207	30	200	29	5	6	None	No	No

*Volvo's Occupants:* According to the Police Crash Report, the Volvo's driver [53-year-old, (unknown race and/or ethnic origin) female] was restrained by her available, active, three-point, lap-and-shoulder, safety belt system. The driver was not transported by ambulance to the hospital, and she did not sustain any injuries as a result of this crash.

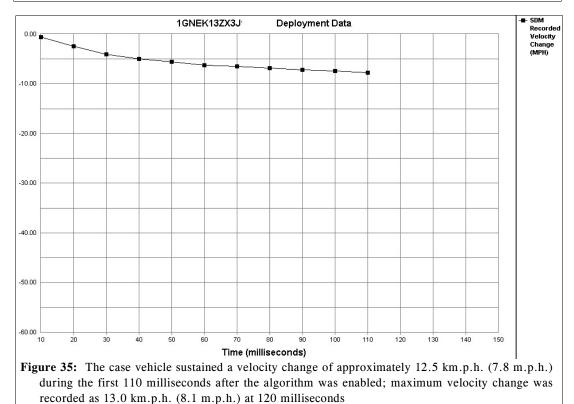
# EVENT DATA RECORDER DATA

				1GI	NEK13ZX	(3J	S	ystem	Status	s At De	eployn	nent		
SIR Warning Lamp Stat	us					_			OF	F				
Driver's Belt Switch Cir	cuit Status								BU	CKLED				
Ignition Cycles At Deplo	yment								37	8				
Ignition Cycles At Inves	tigation								40	2				
Maximum SDM Recorde	d Velocity Char	ige (MPH)							-8.0	09				
Algorithm Enable to Ma:	kimum SDM Rec	orded Velo	city Chang	e (msec)					12	0				
Driver First Stage Time	Algorithm Enabl	ed to Deplo	yment Con	nmand Criteria	a Met (mse	c)			12	.5				
Driver Second Stage Ti	me Algorithm En	abled to D	eployment	Command Crit	eria Met (n	nsec)			N//	д				
Passenger First Stage	Time Algorithm E	nabled to	Deploymen	t Command Ci	riteria Met i	(msec)			12	.5				
Passenger Second Sta	ge Time Algorith	m Enabled	to Deployn	nent Comman	d Criteria N	Aet (mse	c)		N//	д				
Time Between Non-Dep	oloyment And De	eployment	Events (se	c)					.9					
Frontal Deployment Lev	el Event Counte	r							1					
Event Recording Compl	ete								Ye	s				
Multiple Events Associa	ated With This R	ecord							Ye	s				
One Or More Associate	ed Events Not Re	ecorded							No					
•														
Time (milliseconds)	1	0 20	30	40 50	60	70	80	90	100	110	120	130	140	150
Recorded Velocity Cha		0.62 -2.4	0.5.5	-4.96 -5.5		-6.51	-6.82	-7.13	-7.44	-7.75	N/A	N/A	N/A	N/A
								DACH D	ΔΤΔ					
					-		PRE-C							
	Vehicle Spee	ed (MPH)		peed (RPM)	Percent			Brake S	witch C		Status		_	
-5	53	ed (MPH)	1	536	Percent	0			witch C OFF	-	Status			
-5 -4	53 52	ed (MPH)	1	536 472	Percent	0 0			witch C OFF ON	-	Status			
-5 -4 -3	53 52 39	ed (MPH)	1	536 472 024	Percent	0 0 0			Witch C OFF ON OFF	-   -	Status			
-4	53 52	ed (MPH)	1 1 1 1	536 472	Percent	0 0			witch C OFF ON	<del>-</del> - -	Status			

**Figure 33:** Case vehicle's at deployment data including: pre-crash speed, brake switch status, restraint system status, and activation data for vehicle's dual inflation air bags, and the case vehicle's change in velocity (Delta V) over the first 110 milliseconds post deployment



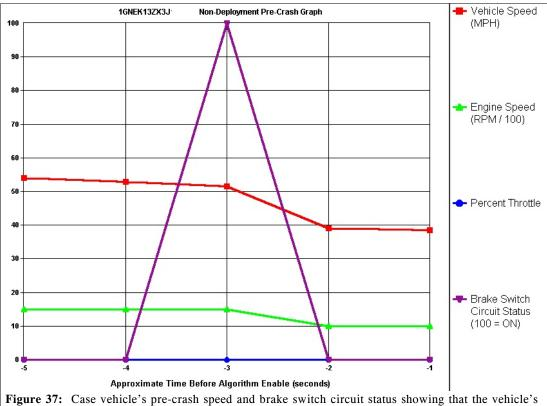
speed was recorded at 85 km.p.h. (53 m.p.h.), with the brake not activated, at approximately 5 seconds prior to algorithm enable and that the brake switch had been activated twice, once during the 4<sup>th</sup> and again during the 1<sup>st</sup> recorded sample periods prior to algorithm enable.

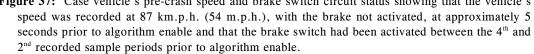


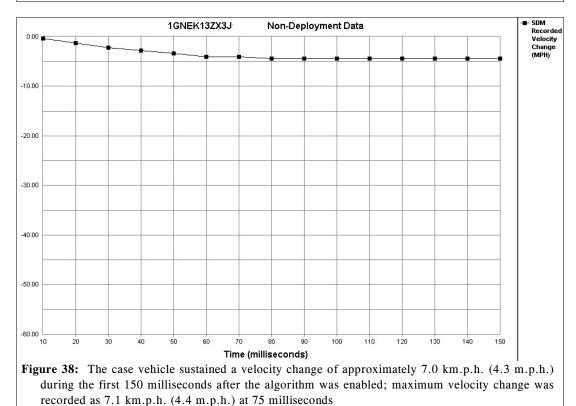
## EVENT DATA RECORDER DATA (Continued)

					1GI	IEK1	13ZX3J		Sys	tem St	atus A	t Non-	-Deplo	ymen	t	
SIR Warning Lamp Statu	ls										OF					
Driver's Belt Switch Cire	cuit Status										BU	CKLED				
Ignition Cycles At Non-E	eployment										37	8				
Ignition Cycles At Invest	tigation										40	2				
Maximum SDM Recorde	d Velocity Ch	ange (M	PH)								-4.4	44				
Algorithm Enable to Max	imum SDM Re	corded	Velocit	y Change	e (msec)						75					
Event Recording Comple	ete										Ye	s				
Multiple Events Associa	ted With This	Record									No					
One Or More Associate	d Events Not	Recorde	ed								No	8				
Inne (milliseconds) Recorded Velocity Cha		10 -0.31	20 -1.24		40 5 -2.79 <	D 3.41	60 -4.03	70 -4.03	80	90	100	110	120	130 -4.34	140	150 -4.34
Time (milliseconds)						-		1100010	-4.34		-4.34					
Time (milliseconds)		-0.31	-1.24	-2.17	-2.79 -3	3.41		-4.03	-4.34 PRE-C	-4.34	-4.34	-4.34	-4.34			
Time (milliseconds) Recorded Velocity Cha	nge (MPH)	-0.31 eed (M	-1.24	-2.17	-2.79 -3	3.41	-4.03	-4.03	-4.34 PRE-C	-4.34	-4.34	-4.34	-4.34			
Time (milliseconds) Recorded Velocity Cha	nge (MPH) Vehicle Spi	-0.31 eed (M	-1.24	-2.17 ngine Sp	-2.79 -3	3.41	-4.03	-4.03	-4.34 PRE-C	-4.34	-4.34 ATA witch C	-4.34	-4.34			
Time (milliseconds) Recorded Velocity Cha Seconds Before AE -5	nge (MPH) Vehicle Sp 54	-0.31 eed (M 4 3	-1.24	-2.17 -2.17 ngine Sp 15 15	-2.79 -3	3.41	-4.03	-4.03 Throttl 0	-4.34 PRE-C	-4.34	-4.34 MATA witch C	-4.34	-4.34			
Time (milliseconds) Recorded Velocity Cha Seconds Before AE -5 -4	nge (MPH) Vehicle Sp 54 54	-0.31 eed (M 4 3 2	-1.24	-2.17 -gine Sp 15 15 14	-2.79 4 -2.79	3.41	-4.03	-4.03 Throtti 0 0	-4.34 PRE-C	-4.34	-4.34 MATA witch C OFF	-4.34	-4.34			

**Figure 36:** Case vehicle's non-deployment data including: pre-crash speed, brake switch status, restraint system status, time (in milliseconds) from algorithm enable to maximum SDM recorded velocity change, and the case vehicle's change in velocity (Delta V) over the first 150 milliseconds post algorithm enablement







#### **CRASH DIAGRAM**

#### IN-03-005

